2012-13 BOBCAT PELT TAGGING REPORT

PERFORMANCE REPORT STATEWIDE WILDLIFE RESEARCH AND SURVEYS

A Contribution of Pittman-Robertson Funds Federal Aid in Wildlife Restoration

Grant W-39-R-19

Kansas Department of Wildlife, Parks and Tourism

Robin Jennison Secretary

Prepared by

Matt Peek Furbearer Biologist

Joe Kramer, Director Fisheries and Wildlife Division

Mike Mitchener, Wildlife Section Chief





PERMISSION TO QUOTE

This is an annual progress report that may contain information that is subject to future modification or revision. Persons wishing to quote from this report, for reproduction or reference, should first obtain permission from the Chief of the Wildlife Section, Kansas Department of Wildlife, Parks and Tourism, 512 SE 25th Avenue, Pratt, KS 67124.

EQUAL OPPORTUNITY STATEMENT

This program receives Federal financial assistance from the U.S. Fish and Wildlife Service. Under Title VI of the Civil Rights Act of 1964, Section 504 of the Rehabilitation Act of 1973, Title II of the Americans with Disabilities Act of 1990, the Age Discrimination Act of 1975, and Title IX of the Education Amendments of 1972, the U.S. Department of the Interior and its bureaus prohibit discrimination on the basis of race, color, national origin, age, disability or sex (in educational programs). If you believe that you have been discriminated against in any program, activity or facility, or if you desire further information, please write to:

The U.S. Fish and Wildlife Service
Office of Diversity and Civil Rights Programs- External Programs
4040 North Fairfax Drive, Suite 130
Arlington, VA 22203



2012-13 BOBCAT PELT TAGGING REPORT



Prepared by Matt Peek, Furbearer Biologist

An enumeration of bobcats taken in Kansas has been conducted annually since 1978. This project is accomplished with tags provided by the U.S. Fish and Wildlife Service, Office of Management Authority, under the CITES Export Tag Program. In 2012, Kansas used yellow "KS BCAT" tags below number 55000. A total of 139 KDWPT employees and offices were issued tags for the 2012-13 furharvesting season.

CITES tags were affixed to the pelts of 5926 bobcats that were taken in Kansas during the furharvesting season. This included 9 bobcats confiscated by KDWPT. This was a .1% increase in harvest from last season (5918) and the fourth highest harvest on record. The number of bobcats pelt tagged annually since 1978 can be found in **Figure 1**.

Bobcats were taken in 102 of 105 counties. The number of bobcats taken in each county is presented in **Figure 2**. The estimated number of bobcats taken each day of the season is presented in **Figure 3**.

Bobcats may be taken using equipment authorized in K.A.R. 115-5-1 or salvaged during the harvest season. A total of 1749 furharvesters took bobcats during the season. **Table 1** provides a break down of the methods furharvesters used to take bobcats. **Table 2** indicates the primary species being pursued at the time the bobcat was taken. The number of furharvesters having various total season bags is given in **Table 3**.

After the initial tag allocation, tag accountability was maintained via reports from KDWPT employees or offices issued tags. After the season, each was responsible for inventorying unused tags and accounting for all tags they were issued. Unused tags were then destroyed or retained by each tagger, or returned to the Emporia office. Bobcats taken outside this furharvesting season (n = 19) were not included in this analysis.

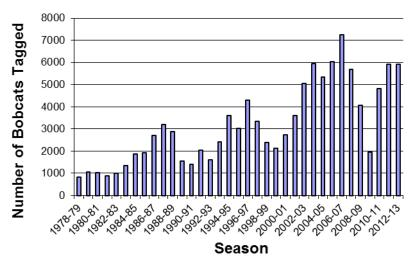


Figure 1. Number of bobcats pelt tagged annually since tagging began in 1978.

Figure 3. Number of bobcats taken per county during the 2012-13 furharvesting season in Kansas (n = 5918).

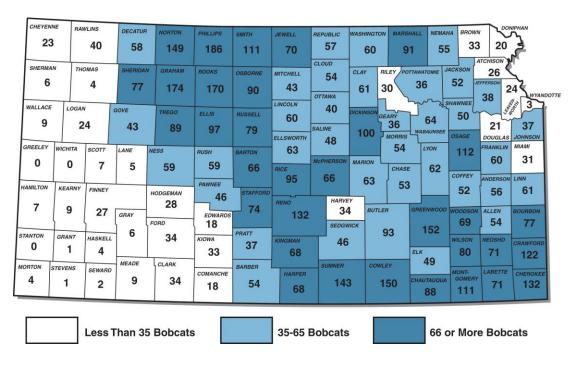
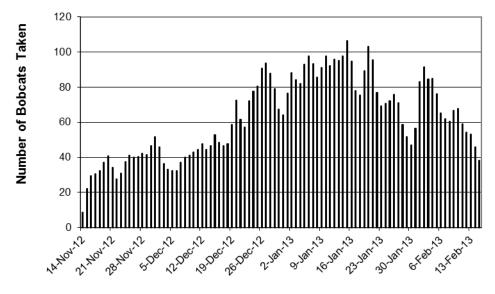


Figure 3. Estimated number of bobcats taken per day during the 2012-13 furharvesting season. (Data smoothed: $y_{(i)}$ =.5 $y_{(i)}$ +.25 $y_{(i+1)}$ +.25 $y_{(i-1)}$.)



Date of Take

Table 1. Methods used to take bobcats during the 2012-13 furharvesting season in Kansas.

METHOD		Number of	Number of	Percent of
		Furharvesters*	Bobcats taken	Bobcats taken
TRAPPING				
	(1) Foothold Trap	779	2636	44.5%
	(2) Body Gripping Trap	184	400	6.7%
	(3) Cage Trap	393	1120	18.9%
	(4) Snare	231	606	10.2%
	SUB-TOTAL	1587	4762	80.4%
HUNTING				
	(5) Rifle	547	803	13.6%
	(6) Shotgun	76	106	1.8%
	(7)Archery	52	60	1.0%
	(8) Hounds	13	18	0.3%
	SUB-TOTAL	688	987	16.7%
OTHER				
	(9) Salvage	132	147	2.5%
	(10) Unspecified or other	19	30	0.5%
	SUB-TOTAL	151	177	3.0%
TOTAL		2426	5926	100.0%

^{*} Furharvesters who took bobcats by more than one method are represented multiple times.

Table 2. Primary species being pursued when bobcats were taken during the 2012-13 furharvesting season in Kansas.

SPECIES		FREQUENCY	PERCENT
FURBEA RERS	Bobcat	5109	86.2%
	Coyote	389	6.6%
	Raccoon	141	2.4%
	Other	8	0.1%
	SUB-TOTAL	5647	95.3%
BIG GAME	Deer	103	1.7%
SMALL GAME	Quail	2	0.0%
	Pheasant	11	0.2%
	Other	4	0.1%
	SUB-TOTAL	17	0.3%
OTHER	Unspecified or other	12	0.2%
	Salvage	147	2.5%
	SUB-TOTAL	159	2.7%
TOTAL		5926	100.0%

Table 3. Total season bag of bobcats per furharvester during the 2012-13 season. Data includes 9 bobcats confiscated by KDWPT.

Total	Number	Percent	Cumulative	Total number	Percent	Cumulative
Season	of	of	Percent of	of Bobcats	of Bobcats	Percent of
Bag	Furharvesters	Furharvesters	Furharvesters	Taken	Taken	Bobcats Taken
1	771	44.08%	44.08%	771	13.01%	13.01%
2	307	17.55%	61.64%	614	10.36%	23.37%
3	193	11.03%	72.67%	579	9.77%	33.14%
4	119	6.80%	79.47%	476	8.03%	41.17%
5	87	4.97%	84.45%	435	7.34%	48.52%
6	54	3.09%	87.54%	324	5.47%	53.98%
7	47	2.69%	90.22%	329	5.55%	59.53%
8	34	1.94%	92.17%	272	4.59%	64.12%
9	20	1.14%	93.31%	180	3.04%	67.16%
10	22	1.26%	94.57%	220	3.71%	70.87%
11	17	0.97%	95.54%	187	3.16%	74.03%
12	8	0.46%	96.00%	96	1.62%	75.65%
13	8	0.46%	96.46%	104	1.75%	77.40%
14	7	0.40%	96.86%	98	1.65%	79.06%
15	6	0.34%	97.20%	90	1.52%	80.58%
16	8	0.46%	97.66%	128	2.16%	82.74%
17	3	0.17%	97.83%	51	0.86%	83.60%
18	5	0.29%	98.11%	90	1.52%	85.12%
19	1	0.06%	98.17%	19	0.32%	85.44%
20	2	0.11%	98.28%	40	0.67%	86.11%
21	4	0.23%	98.51%	84	1.42%	87.53%
22	3	0.17%	98.68%	66	1.11%	88.64%
23	2	0.11%	98.80%	46	0.78%	89.42%
24	3	0.17%	98.97%	72	1.21%	90.63%
25	1	0.06%	99.03%	25	0.42%	91.06%
26	3	0.17%	99.20%	78	1.32%	92.37%
27	3	0.17%	99.37%	81	1.37%	93.74%
29	1	0.06%	99.43%	29	0.49%	94.23%
30	1	0.06%	99.49%	30	0.51%	94.74%
32	3	0.17%	99.66%	96	1.62%	96.36%
34	1	0.06%	99.71%	34	0.57%	96.93%
35	2	0.11%	99.83%	70	1.18%	98.11%
36	1	0.06%	99.89%	36	0.61%	98.72%
37	1	0.06%	99.94%	37	0.62%	99.34%
39	1	0.06%	100.00%	39	0.66%	100.00%
Total	1749			5926		