# REPORT OF DEER HARVEST 2017-2018

### HARVEST REPORT STATEWIDE WILDLIFE RESEARCH AND SURVEYS BIG GAME PROGRAM

# A Contribution of Pittman-Robertson Funds Federal Aid in Wildlife Restoration Grant W-39-R-24

# **Kansas Department of Wildlife Parks and Tourism**

Robin Jennison Secretary

Prepared by

Levi Jaster Big Game Program Coordinator

Keith Sexson Assistant Secretary Operations Richard Schultheis
Research Section
Fisheries & Wildlife Division





**August 2018** 

#### PERMISSION TO QUOTE

This is an annual report that may contain information that is subject to future modification or revision. Persons wishing to quote from this report, for reproduction or reference, should first obtain permission from the Director of the Wildlife Division, Kansas Department of Wildlife Parks and Tourism, 512 SE 25th Avenue, Pratt, KS 67124.

#### **EQUAL OPPORTUNITY STATEMENT**

This program receives Federal financial assistance from the U.S. Fish and Wildlife Service. Under Title VI of the Civil Rights Act of 1964, Section 504 of the Rehabilitation Act of 1973, Title II of the Americans with Disabilities Act of 1990, the Age Discrimination Act of 1975, and Title IX of the Education Amendments of 1972, the U.S. Department of the Interior and its bureaus prohibit discrimination on the basis of race, color, national origin, age, disability or sex (in educational programs). If you believe that you have been discriminated against in any program, activity or facility, or if you desire further information, please write to:

The U.S. Fish and Wildlife Service Office of Diversity and Civil Rights Programs- External Programs 4040 North Fairfax Drive, Suite 130 Arlington, VA 22203 Monitoring harvest is an integral part of deer management for the Kansas Department of Wildlife, Parks, and Tourism (KDWPT). Harvest data in conjunction with population monitoring directs more effective harvest goals and regulations. Additionally, hunter activity information increases the ability of deer managers to refine opportunities and adjust harvest goals as part of maintaining sustainable deer populations. KDWPT utilizes a post-season harvest survey to gather this data. This survey is administered once deer permit sales are summarized, so that a sample that is proportional to each permit type maybe randomly drawn. The survey period is approximately 21 days long. Participants selected for participation by email receive an initial email, and two follow up emails at one-week intervals if they have not completed the survey. Participants selected for participation by postcard receive one postcard at the beginning of the open survey period. Data summary and analysis was completed using the statistical program R.

The following summary includes information and is organized in the following order: permit sales, deer harvest by species, age, and sex, harvest by weapon type, hunter use and deer kill on private, public and WIHA properties, season participation, hunter days afield, date of harvest, hunter satisfaction, and a summary of the special section questions. Additionally, an appendix (Appendix 1) includes estimated deer harvest by species, age, and sex for each of the 19 Deer Management Units in Kansas. An additional separate document (2017-18 Deer Harvest Survey Supplementary Material – Hunter Comments) contains all comments received through the survey as they were written, except that personal identifying information (e.g. names, phone numbers, etc.) are redacted.

This is a summary of the survey data compiled from responses of hunters completing the post-season survey. The accuracy of this summary relies on the accuracy of information provided by participants. When possible, survey responses with information that was not valid were corrected (e.g. a hunter marks one deer harvested, but classifies two and the information in each classification is the same, one classification would be dropped) or removed from the dataset.

#### **Permit Sales and Survey Sample Summary**

The total deer permits sold in Kansas for the 2017-18 deer season was 182,632 (Fig. 1), which is a decline of 2.01% from 2016-17 and a 15.78% decline from the peak deer permits sold in 2014. This is the third year in a row that deer permit sales have declined. Most of the declines are in resident over-the-counter permits. The largest declines were in Whitetail Any Season General Resident, Whitetail Any Season Landowner/Tenant, and Resident Whitetail Antlerless Only. Non-resident permit sales have been steady since most non-resident permits are limited availability with quotas, but slight variation occurs with Hunt-Own-Land permits.

#### Deer Permits Sold by Residency 2017-2018

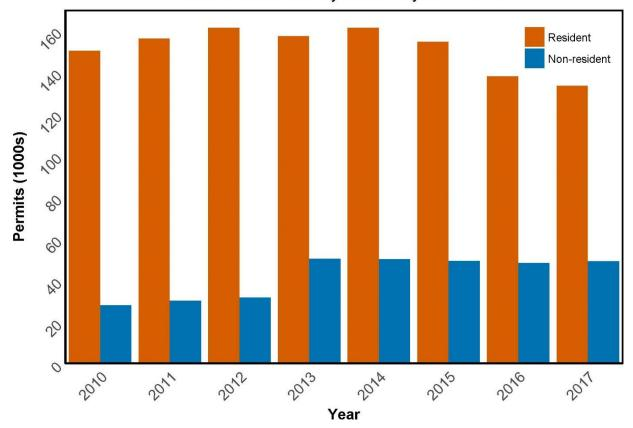


Figure 1. Deer permit sales 2010 to present. Resident sales (orange) have declined the last three years. Non-resident sales have remained steady since most non-resident permits are limited availability through the random draw, variation in non-resident permits is typically due to changes in the number of hunt-own-land or white-tail antlerless only permits sold.

Deer hunters in Kansas are limited to one permit allowing the take of an antlered deer (the buck permit; all permits allowing an antlered deer to be taken are either sex permits) and must purchase this permit before they may purchase antlerless-only permits unless they purchase antlerless only permits after December 30. During the 2017-18 deer season, hunters purchased 111,151 buck permits. A total sample size of 40,000 was drawn from hunters purchasing buck permits to receive the Kansas Deer Harvest Survey. The 40,000 hunters are sampled in proportion to the number of each type of permit sold. Thirty-two thousand hunters receive an email invitation with a weblink to participate in the survey. Eight thousand hunters are mailed a postcard with a weblink they may use to participate in the survey. Additionally, 3500 bowhunters receive a paper form of the Deer Harvest Survey as part of participating in the Bowhunter Observation Diary, which they mail mail-in or follow the included weblink. All surveys include a hunter's KDWPT number to prevent duplicate surveys from being included as part of the results. The actual number of email invitations sent in the 2017-18 post-season was 28,948, due to incorrect emails, closed emails, etc. Postcards were sent to 7,643 hunters that had valid mailing addresses. A total of 13,982 responses were received resulting in a 34.9% response

rate, made up of 12,107 responses to email invitations, 1076 responses to postcards, and 799 responses from the Bowhunter form. These responses resulted in a total of 13,641 responses with usable data for analysis and estimation of deer harvest and hunter activity for the 2017-18 deer seasons. The low number of responses from resident youth hunters using a muzzleloader permit necessitated combination with the general resident permit type.

#### **Statewide Deer Harvest**

The 2017-18 statewide deer harvest of 79,567 was down for the third consecutive year and was 8,164 below the five-year average of 87,731 (Fig. 2). Deer harvest in 2017-18 was the lowest since 2007 and was similar to harvest during 2002 – 2008 period. The 2017-18 deer harvest was the 15<sup>th</sup> highest harvest in Kansas since modern deer hunting seasons began in 1965, the highest was the 2000 season, when 111,159 deer were harvested.

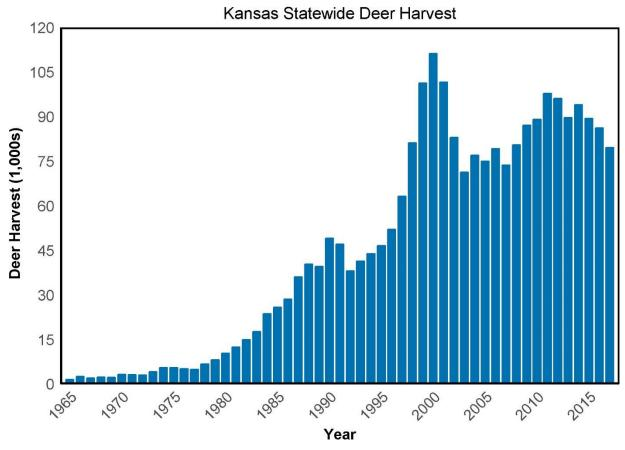


Figure 2. Kansas statewide deer harvest 1965 to present. Greatest harvest occurred in 2000 (111,159) lowest harvest occurred in 1965 (1,504). The first modern deer hunting season in Kansas was held in 1965.

Residents hunters hunted at a slightly higher rate than non-resident hunters, although 95.0% of all hunters who purchased a deer permit spent time afield. Residents and non-residents had similar rates of successfully harvesting a deer. KDWPT again, for the second consecutive season, did not offer Either Species Antlerless Only permits to limit female mule deer harvest. The total mule deer harvest (1,893) was the lowest in Kansas since 1985 (1,831) and the number of antlerless mule deer harvested (139) was the lowest since 1983 (84) (Table 1). Mule deer harvest made up 2.4% of the total deer harvest. The total antlerless deer harvest made up 46.6% of the total deer harvest, which is lower than the 2016-17 season (48.7%). Deer harvest estimates by species, sex, and age for each Deer Management Unit are included in Appendix 1.

Table 1. Kansas state-wide deer harvest by species, sex, and age in 2017-2018. Non-resident permit classes are gray shaded.

	Total	Percent (%)	Hunter			Whitetail			- Total WT			Mule Deer			Total MD	Percent	Percent	Total
Permit Type	Permits Issued	Active Hunters	Success Rate	Antlered Buck	Adult Doe	Shed Buck	Male Fawn	Female Fawn	Antlerless	Antlered Buck	Adult Doe	Shed Buck	Male Fawn	Female Fawn	Antlerless	(%) WT Antlerless	(%) MD Antlerless	Harvest
Any Deer, Gen Res	1,459	94.4%	66.7%	298	32	0	6	0	38	530	45	0	6	0	51	11.3%	8.8%	917
Any Deer, LO/Ten	304	92.1%	62.9%	50	34	0	0	0	34	84	8	0	0	0	8	40.5%	8.7%	176
Any Deer, Youth	137	100.0%	44.4%	30	0	0	0	0	0	30	0	0	0	0	0	0.0%	0.0%	60
Whitetail Either Sex, Gen Res	48,323	97.0%	49.9%	17,353	4,911	261	628	245	6,045	24	0	0	0	0	0	25.8%	0.0%	23,422
Whitetail Either Sex, LO/Ten	15,466	94.5%	49.1%	5,471	1,419	75	132	66	1,692	19	0	0	0	0	0	23.6%	0.0%	7,182
Whitetail Either Sex, Youth	8,068	96.9%	50.9%	2,795	876	0	202	101	1,179	0	0	0	0	0	0	29.7%	0.0%	3,974
$Muzzleloader,Gen\;Res+Youth^a$	537	93.3%	57.4%	37	37	0	0	0	37	195	19	0	0	0	19	50.0%	8.9%	288
Muzzleloader, LO/Ten	76	100.0%	50.0%	0	0	0	0	0	0	28	10	0	0	0	10	0.0%	26.3%	38
HOL	4,863	91.1%	49.5%	1,365	347	11	63	32	453	357	21	0	0	0	21	24.9%	5.6%	2,196
STWD Archery, Gen Res	5,233	97.3%	41.6%	1,575	251	30	18	0	299	233	12	0	0	0	12	16.0%	4.9%	2,119
STWD Archery, LO/Ten	1,062	92.3%	45.8%	348	57	6	6	6	75	25	0	0	0	0	0	17.7%	0.0%	448
STWD Archery, Youth	367	100.0%	44.4%	122	20	0	0	0	20	20	0	0	0	0	0	14.1%	0.0%	162
WTAO, Gen Res	43,952	96.3%	43.5%	0	15,687	246	1,339	1,131	18,403	0	0	0	0	0	0	100.0%	0.0%	18,403
WTAO, Youth	3,528	96.3%	33.0%	0	841	62	93	125	1,121	0	0	0	0	0	0	100.0%	0.0%	1,121
Whitetail Either Sex, Draw	6,455	97.3%	64.4%	3,679	280	44	26	17	367	0	0	0	0	0	0	9.1%	0.0%	4,046
Whitetail Either Sex, Leftover	230	95.7%	65.0%	143	0	0	0	0	0	0	0	0	0	0	0	0.0%	0.0%	143
Muzzleloader, Draw	1,650	92.5%	44.4%	605	46	18	9	0	73	0	0	0	0	0	0	10.8%	0.0%	678
Muzzleloader, Leftover	82	81.8%	33.3%	22	0	0	0	0	0	0	0	0	0	0	0	0.0%	0.0%	22
Muzzleloader, ESES	82	92.9%	58.3%	7	0	0	0	0	0	37	0	0	0	0	0	0.0%	0.0%	44
HOL	1,440	98.8%	55.5%	668	56	0	0	19	75	46	0	0	0	0	0	10.1%	0.0%	789
HOL Special	1,221	100.0%	53.4%	450	101	0	0	0	101	83	18	0	0	0	18	18.3%	17.8%	652
HOL NR Tenant	570	93.1%	64.0%	258	59	0	0	0	59	23	0	0	0	0	0	18.6%	0.0%	340
Archery, Draw	12,892	96.7%	46.2%	5,264	445	37	7	7	496	0	0	0	0	0	0	8.6%	0.0%	5,760
Archery, Leftover	514	89.3%	43.5%	179	21	0	0	0	21	0	0	0	0	0	0	10.5%	0.0%	200
Archery, ESES	120	94.4%	43.8%	30	0	0	0	0	0	20	0	0	0	0	0	0.0%	0.0%	50
WTAO	24,001	96.3%	27.4%	0	5,716	190	224	207	6,337	0	0	0	0	0	0	100.0%	0.0%	6,337
Resident	133,375	95.8%	49.2%	29,444	24,512	691	2,487	1,706	29,396	1,545	115	0	6	0	121	50.0%	7.3%	60,506
Nonresident	49,257	94.1%	49.9%	11,305	6,724	289	266	250	7,529	209	18	0	0	0	18	40.0%	7.9%	19,061
Total	182,632	95.0%	49.6%	40,749	31,236	980	2,753	1,956	36,925	1,754	133	0	6	0	139	47.5%	7.3%	79,567

<sup>&</sup>lt;sup>a</sup>Low response rate of resident youth hunting with a muzzleloader permit were combined with general residents hunting with a muzzleloader permit.

#### **Statewide Harvest by Weapon Category**

A greater proportion of deer were harvested by centerfire firearms (Table 2) than any other, but compound bows were the next most popular. Pistols were the least used method (0.26%) of harvest although traditional muzzleloader were also little used (0.32%). As a group, muzzleloader hunters killed only 2.77% of the overall deer harvest. Archery methods were used to harvest 37.1% of the deer taken in 2017-18. Crossbow as a legal weapon for use during the archery season continues to be a contentious issue for some hunters. The proportion of the archery harvest by crossbows increased by 15% from 2016 to 2017 and accounts for 27.6% of deer harvested by archery methods (Fig.3).

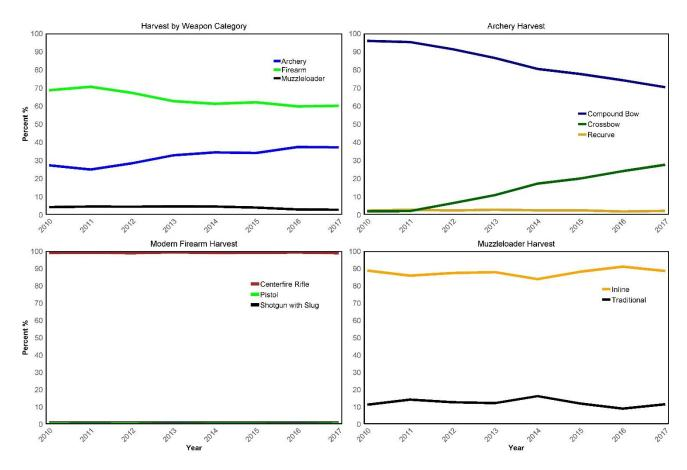


Figure 3. Proportion of harvest by weapon category and proportion of harvest by sub-category within weapon category. The proportion of deer harvest by archery methods has increased while the proportion of harvest by firearms methods has decreased. The proportion of deer harvest by weapon sub-category has remained steady within the weapon categories, with the exception of crossbow and compound bow sub-categories in the archery harvest category.

Table 2. Kansas state-wide deer harvest by weapon type in 2017-2018. Non-resident permit classes are gray shaded. Unfilled permits may be used as a firearm whitetail antlerless permit during January antlerless seasons, thus there may be deer legally harvested with firearms on an archery permit.

Permit Type	Permits Issued	Centerfire Rifle	Shotgun with Slug	Pistol	Inline Muzzleloader	Traditional Muzzleloader	Compound Bow	Recurve Longbow	Crossbow	Total
Any Deer, Gen Res	1,459	891	6	0	6	6	6	0	0	915
Any Deer, LO/Ten	304	176	0	0	0	0	0	0	0	176
Any Deer, Youth	137	60	0	0	0	0	0	0	0	60
Whitetail Either Sex, Gen Res	48,323	15,378	212	41	294	41	4,985	82	2,390	23,423
Whitetail Either Sex, LO/Ten	15,466	5,029	9	38	38	0	1,391	19	658	7,182
Whitetail Either Sex, Youth	8,068	2,694	0	0	67	0	573	0	640	3,974
Muzzleloader, Gen Res + Youth <sup>a</sup>	537	19	0	0	214	56	0	0	0	289
Muzzleloader, LO/Ten	76	0	0	0	28	10	0	0	0	38
HOL	4,863	1,818	0	11	11	0	252	0	105	2,197
STWD Archery, Gen Res	5,233	101	6	0	0	0	1,552	54	406	2,119
STWD Archery, LO/Ten	1,062	57	0	0	0	6	297	25	63	448
STWD Archery, Youth	367	20	0	0	0	0	81	0	61	162
WTAO, Gen Res	43,952	11,963	85	115	269	62	4,008	246	1,654	18,402
WTAO, Youth	3,528	810	0	0	0	0	249	0	62	1,121
Whitetail Either Sex, Draw	6,455	4,037	9	0	0	0	0	0	0	4,046
Whitetail Either Sex, Leftover	230	143	0	0	0	0	0	0	0	143
Muzzleloader, Draw	1,650	0	0	0	641	37	0	0	0	678
Muzzleloader, Leftover	82	0	0	0	22	0	0	0	0	22
Muzzleloader, ESES	82	0	0	0	44	0	0	0	0	44
HOL	1,440	473	0	0	19	0	223	9	65	789
HOL Special	1,221	441	0	0	9	0	129	0	73	652
HOL NR Tenant	570	199	0	0	12	0	117	0	12	340
Archery, Draw	12,892	22	0	0	0	0	4,402	80	1,256	5,760
Archery, Leftover	514	11	0	0	0	0	147	11	32	201
Archery, ESES	120	0	0	0	0	0	20	10	20	50
WTAO	24,001	2,935	0	0	276	35	2,348	86	656	6,336
Resident	133,375	39,016	318	205	927	181	13,394	426	6,039	60,506
Nonresident	49,257	8,261	9	0	1,023	72	7,386	196	2,114	19,061
Total	182,632	47,277	327	205	1,950	253	20,780	622	8,153	79,567

<sup>&</sup>lt;sup>a</sup>Low response rate of resident youth hunting with a muzzleloader permit were combined with general residents hunting with a muzzleloader permit.

#### **Hunter Use and Deer Harvest on Public, Private, and WIHA Properties**

Kansas has multiple types of land available for hunters to utilize. The majority of land in Kansas is under private ownership. A portion of privately owned land is open to public hunting through the Walk-In Hunting Access Program(WIHA). During the 2017-18 deer season 1,040,000 acres was available for public hunting. There were also approximately 390,000 acres of state and federal land, much of which is specifically managed to maximize wildlife resources. The value of these publicly accessible properties to deer hunters in Kansas can be seen by the proportion of the total deer harvest that comes from those properties. Public land makes up 0.74% of land in Kansas, yet 5.79% of the total estimated deer harvest occurs on those properties (Table 3). The proportion of deer harvest on WIHA properties is 3.71%, but WIHA properties account for 1.98% of Kansas. Private property not in WIHA accounts for the remaining 97.28% of land and 90.50% of deer harvest, respectively.

Table 3. Hunter Use and Deer Harvest on Public, Private, and Walk-In Hunting Access Property. Non-resident permit types are grey shaded. The sum of the number of hunters using property types exceeds the total number of hunters as a hunter may use more than one property type. All hunter activity and harvest is accounted for on a hunter's buck permit, thus no whitetail antlerless only permit categories are included.

		Number of Hunte	rs		Deer Harvest		_
Permit Type	Private Land	Public Land	Walk-in Hunting Area	Private Land	Public Land	Walk-in Hunting Area	Total Dee Harvest
Any Deer, Gen Res	1,260	219	789	955	53	202	1,210
Any Deer, LO/Ten	304	17	113	189	8	8	205
Any Deer, Youth	107	61	91	43	0	14	57
Whitetail Either Sex, Gen Res	42,978	8,616	8,165	31,826	2,854	1,274	35,954
Whitetail Either Sex, LO/Ten	15,164	537	867	10,374	68	42	10,484
Whitetail Either Sex, Youth	7,219	882	1,111	4,706	210	210	5,126
Muzzleloader, Gen Res + Youth <sup>a</sup>	460	77	307	305	0	42	347
Muzzleloader, LO/Ten	76	0	38	81	0	0	81
HOL	4,723	22	162	2,625	0	19	2,644
STWD Archery, Gen Res	4,646	950	1,214	2,947	303	146	3,396
STWD Archery, LO/Ten	1,042	82	150	714	12	0	726
STWD Archery, Youth	367	0	39	275	0	0	275
Whitetail Either Sex, Draw	5,840	599	1,132	5,639	297	380	6,316
Whitetail Either Sex, Leftover	188	52	52	165	12	12	189
Muzzleloader, Draw	1,498	161	259	826	58	49	933
Muzzleloader, Leftover	73	9	18	35	0	0	35
Muzzleloader, ESES	69	25	19	48	0	7	55
HOL	1,413	9	27	1,288	0	0	1,288
HOL Special	1,195	9	26	963	0	0	963
HOL NR Tenant	538	11	21	405	0	0	405
Archery, Draw	11,164	1,652	2,028	7,305	715	524	8,544
Archery, Leftover	463	41	51	227	22	22	271
Archery, ESES	106	21	49	63	0	0	63
Resident	78,346	11,463	13,046	55,040	3,508	1,957	60,505
Nonresident	22,547	2,589	3,682	16,964	1,104	994	19,062
Total	100,893	14,052	16,728	72.004	4,612	2,951	79,567

Low response rate of resident youth hunting with a muzzleloader permit were combined with general residents hunting with a muzzleloader permit.

#### **Hunter Participation by Season**

During the 2017-18 deer seasons, only the muzzleloader and archery seasons had a greater than expected proportion of participation by non-residents. Of the three major seasons (muzzleloader, archery, firearms), firearms season has the greatest proportion of participation by Kansas residents at 87.0%. Seasons that limited harvest to antlerless deer, are proportionally more heavily participated in by residents. While most antlerless seasons are specific to deer management units and occur after seasons allowing antlered deer harvest; the proportion of participation in the Pre-rut season, which is available statewide, was 98.0% Kansas resident and only 2.0% non-resident. The same applies to seasons that limit participation to a specific segment of the hunter population like the designated persons season (Youth/Disabled Season) at 92.2% resident participation. A slightly greater than expected proportion of residents indicated that they did not participate in any season and didn't hunt at all.

Table 4. Number of hunters participating in a season. Non-resident permit classes are grey shaded. Totals may exceed permits issued as hunters may participate in multiple seasons with the appropriate permit(s). All seasonal participation is included in a hunter's buck permit classification.

Permit Type	Issued	Youth	Muzzleloader	Archery	Pre-rut	Firearm	Short Antlerless	Mid Antlerless	Long Antlerless	Extended Archery	Did Not Hunt
Any Deer, Gen Res	1,459	32	32	101	38	1,346	32	164	19	13	81
Any Deer, LO/Ten	304	0	0	0	0	280	8	0	0	0	24
Any Deer, Youth	137	76	0	0	15	122	0	0	0	0	0
Whitetail Either Sex, Gen Res	48,323	1,076	3,274	25,076	3,622	36,051	1,656	6,586	2,809	1,029	1,429
Whitetail Either Sex, LO/Ten	15,466	244	830	7,098	604	11,752	523	1,921	487	81	846
Whitetail Either Sex, Youth	8,068	2,691	162	3,243	551	5,513	357	616	324	292	253
$Muzzleloader,GenRes+Youth^a$	537	0	210	36	18	437	18	27	0	0	36
Muzzleloader, LO/Ten	76	0	28	10	0	57	10	10	0	0	0
HOL	4,863	121	141	1,400	111	3,716	131	453	121	30	432
STWD Archery, Gen Res	5,233	86	98	5,033	132	651	104	501	161	109	143
STWD Archery, LO/Ten	1,062	6	6	949	25	145	44	120	25	25	82
STWD Archery, Youth	367	58	0	348	19	58	0	19	0	0	0
Whitetail Either Sex, Draw	6,455	214	8	48	24	6,100	24	135	16	0	173
Whitetail Either Sex, Leftover	230	0	0	0	0	220	0	0	0	0	10
Muzzleloader, Draw	1,650	42	1,343	0	0	509	0	0	0	0	124
Muzzleloader, Leftover	82	0	60	0	0	22	0	0	0	0	15
Muzzleloader, ESES	82	0	51	0	0	32	0	0	0	0	6
HOL	1,440	27	162	756	27	909	18	54	9	0	18
HOL Special	1,221	27	71	495	9	814	18	53	0	0	0
HOL NR Tenant	570	0	10	327	10	265	10	10	0	0	39
Archery, Draw	12,892	54	75	12,427	34	75	0	136	20	20	425
Archery, Leftover	514	9	0	459	0	18	0	0	0	0	55
Archery, ESES	120	0	0	113	0	0	0	0	0	0	7
Resident	85,895	4,390	4,781	43,294	5,135	60,128	2,883	10,417	3,946	1,579	3,326
Nonresident	25,256	373	1,780	14,625	104	8,964	70	388	45	20	872
Total	111,151	4,763	6,561	57,919	5,239	69,092	2,953	10,805	3,991	1,599	4,198

<sup>&</sup>lt;sup>8</sup>Low response rate of resident youth hunting with a muzzleloader permit were combined with general residents hunting with a muzzleloader permit.

#### **Hunter Days Afield**

During the 2017-18 deer seasons hunters in Kansas spent over 1.2 million days hunting deer (Table 5). Not including antlerless permits, residents averaged 12.0 days hunted per permit purchased, while non-residents averaged 7.5 days hunted per permit purchased. Resident landowner/tenants who held a statewide archery permit hunted the most days per permit at an average 17.3 days, with general residents holding a statewide archery permit hunted second most averaging 16.5 days per permit. Resident landowner/tenants hunted the fewest average days per permit at 3.8 days. Among non-residents the most days hunted were by hunters using a Hunt-Own-Land permit at an average of 9.7 days per permit, while non-residents with a muzzleloader either species either sex permit hunted on average of only 4.0 days per permit.

Table 5. Hunter Days Afield by Season. Non-resident permit classes are gray shaded. All hunter activity in days afield are included on a hunter's buck permit classification, including whitetail antlerless only permits, thus a hunter with a muzzleloader permit may hunt during archery season, with archery equipment for antlerless whitetail deer if they held an antlerless whitetail deer permit.

Permit Type	Issued	Youth	Muzzleloader	Archery	Pre-rut	Firearm	Short Antlerless	Mid Antlerless	Long Antlerless	Extended Archery	Total
Any Deer, Gen Res	1,459	109	83	928	70	5,845	32	429	44	13	7,553
Any Deer, LO/Ten	304	0	0	0	0	1,160	8	0	0	0	1,168
Any Deer, Youth	137	182	0	0	45	458	0	0	0	0	685
Whitetail Either Sex, Gen Res	48,323	3,220	12,864	418,901	6,369	150,419	1,656	15,757	9,402	3,435	622,023
Whitetail Either Sex, LO/Ten	15,466	696	3,140	109,058	956	52,636	523	4,780	1,407	441	173,637
Whitetail Either Sex, Youth	8,068	7,425	648	47,575	908	20,398	357	1,394	1,102	876	80,683
Muzzleloader, Gen Res + Youth <sup>a</sup>	537	0	712	99	36	1,639	18	63	0	0	2,567
Muzzleloader, LO/Ten	76	0	215	60	0	238	10	40	0	0	563
HOL	4,863	252	564	17,233	192	15,035	131	1,178	262	50	34,897
STWD Archery, Gen Res	5,233	252	306	81,138	235	2,333	104	1,152	454	270	86,244
STWD Archery, LO/Ten	1,062	30	12	17,259	31	492	44	278	62	131	18,339
STWD Archery, Youth	367	155	0	4,543	57	174	0	19	0	0	4,948
Whitetail Either Sex, Draw	6,455	650	8	320	48	30,841	24	413	32	0	32,336
Whitetail Either Sex, Leftover	230	0	0	0	0	1,130	0	0	0	0	1,130
Muzzleloader, Draw	1,650	193	6,832	0	0	2,403	0	0	0	0	9,428
Muzzleloader, Leftover	82	0	292	0	0	132	0	0	0	0	424
Muzzleloader, ESES	82	0	242	0	0	83	0	0	0	0	325
HOL	1,440	90	810	8,982	45	3,843	18	180	27	0	13,995
HOL Special	1,221	108	231	4,482	18	3,265	18	159	0	0	8,281
HOL NR Tenant	570	0	30	3,536	20	1,233	10	30	0	0	4,859
Archery, Draw	12,892	162	320	111,571	95	389	0	605	60	107	113,309
Archery, Leftover	514	27	0	3,690	0	45	0	0	0	0	3,762
Archery, ESES	120	0	0	911	0	0	0	0	0	0	911
Resident	85,895	12,321	18,544	696,794	8,899	250,827	2,883	25,090	12,733	5,216	1,033,307
Nonresident	25,256	1,230	8,765	133,492	226	43,364	70	1,387	119	107	188,760
Total	111,151	13,551	27,309	830,286	9,125	294,191	2,953	26,477	12,852	5,323	1,222,067

<sup>8</sup>Low response rate of resident youth hunting with a muzzleloader permit were combined with general residents hunting with a muzzleloader permit

# **Date of Harvest**Deer Harvested by Date

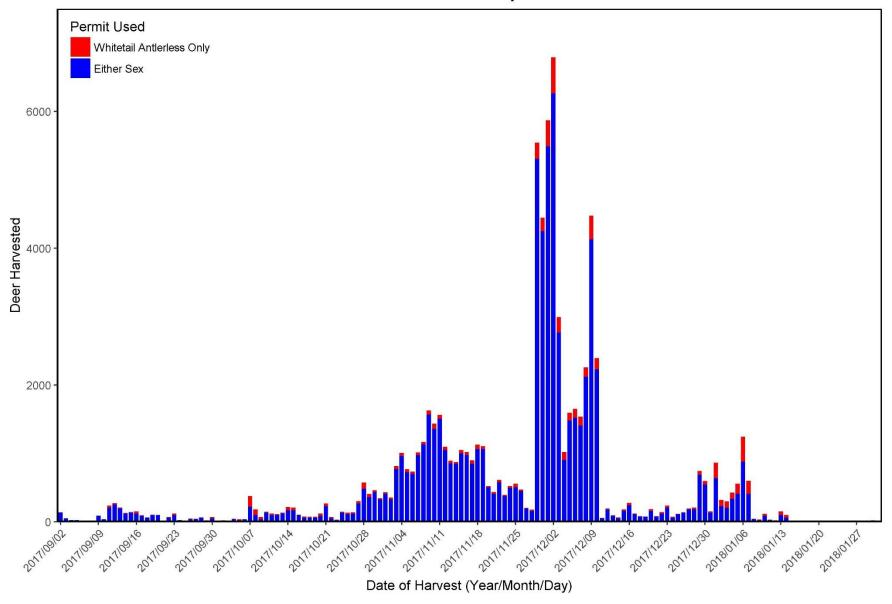


Figure 4. Deer Harvest by Date. Harvest is split by permit type used as either the Either Sex permit (Buck permit) and Whitetail antlerless only permit. Dates (in Year/Month/Day format) labeled on the x-axis are Saturdays during the 2017-18 season. More deer (25.1%) are harvested on Saturdays than any other day of the week, while Mondays have the least amount of harvest (6.9%).

#### **Hunter Satisfaction**

Satisfaction of Kansas deer hunters was largely tied to whether or not they harvested a deer (Table 6). A greater number of hunters that harvested a deer also completed the satisfaction portion of the survey. In general, hunters harvesting a deer displayed greater satisfaction rates than those that did not. Non-residents were also likely to display greater satisfaction than residents.

Table 6. Hunter Satisfaction by Residency for 2017-18 Deer Season. Harvesting a deer is closely tied to hunter satisfaction.

Residency	Did they harvest a deer this season?	Hunters Completing Satisfaction Question	Percent (%) Extremely Dissatisfied	Percent (%) Dissatified	Percent (%) Mildly Dissatisfied	Percent (%) Neutral	Percent (%) Mildly Satisfied	Percent (%) Satisfied	Percent (%) Extremely Satisfied	Percent (%) Dissatisfied Total	Percent (%) Satisfied Total
Resident	No	4229	6.9	12.1	11.2	25.2	13.1	25.5	5.9	30.2	44.5
Resident	Yes	4916	1.6	3.1	4.8	7.8	11.4	44.5	26.9	9.5	82.8
Non-resident	No	1416	3.8	6.4	7.6	12.1	14.0	39.5	16.6	17.8	70.1
Non-resident	Yes	1569	0.6	1.1	2.0	3.2	7.5	38.4	47.3	3.7	93.2

#### **Special Section**

#### Antlerless Deer Permit Purchasing Decline

The 2017-18 Kansas deer harvest survey asked hunters if they had purchased fewer antlerless only permits for the 2017-18 season than they had in the past 3-5 years and if they had not purchased as many, to score possible reasons as to why they had not purchased more. Few non-residents purchased fewer antlerless permits while about one third of residents had purchased fewer (Table 7). Residents and non-residents indicated that not having time available to hunt, the cost of antlerless permits and the overall cost of hunting were concerns that limits their purchase of antlerless permits (Fig. 5). The perception of too few deer in their hunting area was also of concern to residents and was the only reason on which resident hunters selected "Extremely Important" more than any other importance category except "Not Important". Hunters were also given the ability to provide additional reasons for purchasing fewer antlerless permits. Common additional reasons were: hunting in a deer management unit with restricted antlerless permit use, and that additional antlerless permits are only purchased after filling their buck permit or previously purchased antlerless permits, weather, short antlerless season length.

Table 7. Special Section Respondents. More residents purchased fewer antlerless than non-residents. Most non-resident antlerless permits are required purchases as part of the non-resident combination permit and few additional antlerless permits are purchased by non-residents. Resident antlerless permits are at-will purchases.

Residency	Total Respondents	Purchased Fewer Permits	Purchased Fewer Permits %
Resident	9495	3214	33.8%
Non-resident	3086	381	12.3%

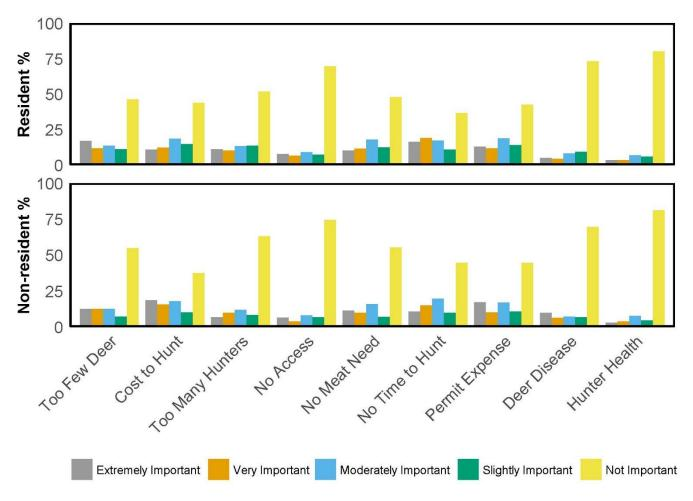


Figure 5. Importance of factors that influenced hunters to limit purchase of antlerless permits by residency. A broad array of factors affects antlerless permit purchases. Not having time to hunt was one of the most commonly listed reason for purchasing fewer antlerless for both residents and non-residents.

#### Deer Hunter Travel

The distance a hunter must travel to a property on which they have access to hunt can impact the effort they expend to hunt and the number of days they are able to hunt. Hunters in Kansas largely do not live on their primary deer hunting property (Fig. 6). Most hunters (69.15%) live 100 or less miles from where they primarily hunt deer and the majority of these are residents (Fig. 6). 16.26% of hunters live within 101 to 500 miles (Fig. 7) and 14.45% live 501-2000 miles (Fig. 8) and only 0.14% live over 2000 miles; the last two groups are almost entirely non-residents.

The following plots show what percentage of Kansas deer hunters travel a particular distance to their primary deer hunting property in Kansas, which they may or may not own. Due to respondents estimating distances when actual mileage is unknown, which increases as distance increases, answers are binned. Since the number of hunters in each bin declines as distance traveled increases, for each graph, bin width (number of miles included, e.g. 1-25, 101-200, etc.) was adjusted as was the y-axis scale to better display data.

# Proportion of KS Deer Hunters Traveling 0-100 Miles to Primary Deer Hunting Property

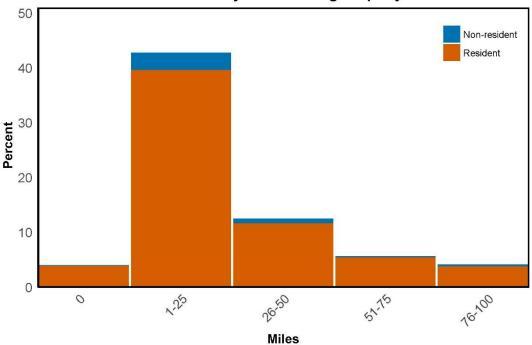


Figure 6. Proportion of deer hunters travelling 100 or fewer miles to their Kansas hunting location.

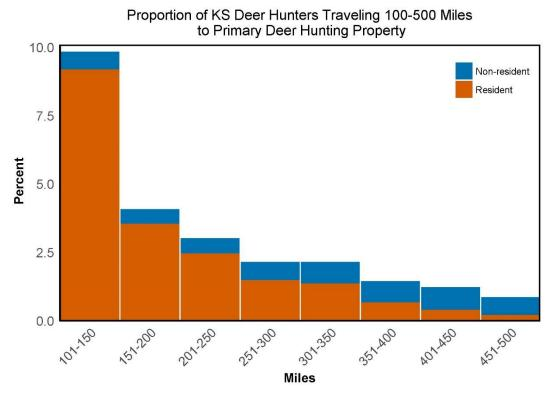


Figure 7. Proportion of deer hunters travelling 100-500 miles to their Kansas deer hunting location.

# Proportion of KS Deer Hunters Traveling 500-2000 Miles to Primary Deer Hunting Property

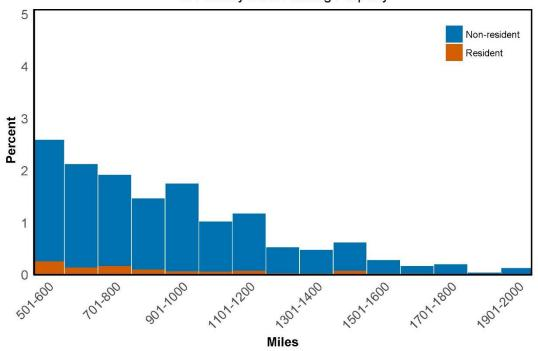
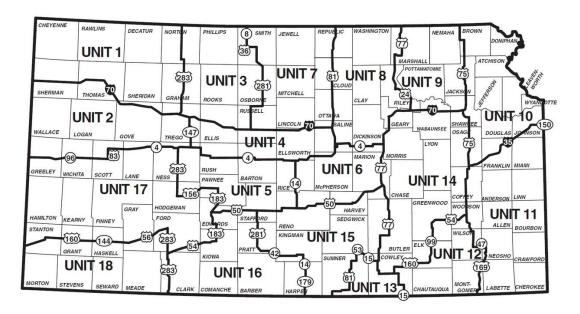


Figure 8. Proportion of deer hunters travelling 500-2000 miles to their Kansas deer hunting location.

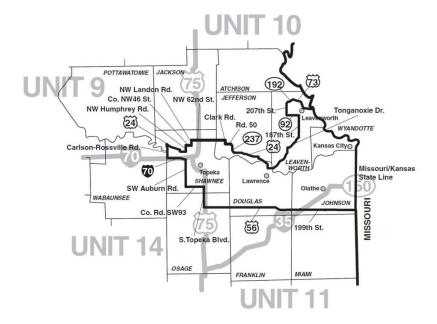
# **Appendix 1. KS Deer Harvest by Species, Sex, and Age for Each Deer Management Unit**

The total estimated deer harvested across all deer management units may not match the statewide estimated total harvest due to rounding. Due to the low number of survey responses received from hunters holding a youth muzzleloader permit, data from that permit category was included in the muzzleloader general resident category.

Deer Management Units 01 - 18 Map



Deer Management Unit 19 Map



Permit Type         Antlered Buck           Any Deer, Gen Res         40           Any Deer, LO/Ten         9           Any Deer, Youth         0           Whitetail Either Sex, Gen Res         222           Whitetail Either Sex, LO/Ten         73           Whitetail Either Sex, Youth         33           Muzzleloader, Gen Res + Youth         0           Muzzleloader, LO/Ten         0           HOL         86           STWD Archery, Gen Res         113           STWD Archery, LO/Ten         19           STWD Archery, Youth         0           WTAO, Gen Res         0           WTAO, Youth         0           Whitetail Either Sex, Draw         170           Whitetail Either Sex, Leftover         0	Adult Doe	Shed Buck	Male Fawn	Whitetail  Antlered Adult Shed Male Female				Mule Deer					
Any Deer, LO/Ten 9 Any Deer, Youth 0 Whitetail Either Sex, Gen Res 222 Whitetail Either Sex, LO/Ten 73 Whitetail Either Sex, Youth 33 Muzzleloader, Gen Res + Youth 0 Muzzleloader, LO/Ten 0 HOL 86 STWD Archery, Gen Res 113 STWD Archery, HO/Ten 19 STWD Archery, Vouth 0 WTAO, Gen Res 0 WTAO, Youth 0 Whitetail Either Sex, Draw 170	0		rawii	Fawn	Antlered Buck	Adult Doe	Shed Buck	Male Fawn	Female Fawn	- Total Harvest			
Any Deer, Youth 0 Whitetail Either Sex, Gen Res 222 Whitetail Either Sex, LO/Ten 73 Whitetail Either Sex, Youth 33 Muzzleloader, Gen Res + Youth 0 Muzzleloader, LO/Ten 0 HOL 86 STWD Archery, Gen Res 113 STWD Archery, LO/Ten 19 STWD Archery, Youth 0 WTAO, Gen Res 0 WTAO, Youth 0 Whitetail Either Sex, Draw 170		0	0	0	276	20	0	6	0	342			
Whitetail Either Sex, Gen Res         222           Whitetail Either Sex, LO/Ten         73           Whitetail Either Sex, Youth         33           Muzzleloader, Gen Res + Youth         0           Muzzleloader, LO/Ten         0           HOL         86           STWD Archery, Gen Res         113           STWD Archery, LO/Ten         19           STWD Archery, Youth         0           WTAO, Gen Res         0           WTAO, Youth         0           Whitetail Either Sex, Draw         170	9	0	0	0	45	0	0	0	0	63			
Whitetail Either Sex, LO/Ten 73  Whitetail Either Sex, Youth 33  Muzzleloader, Gen Res + Youth 0  Muzzleloader, LO/Ten 0  HOL 86  STWD Archery, Gen Res 113  STWD Archery, LO/Ten 19  STWD Archery, Youth 0  WTAO, Gen Res 0  WTAO, Youth 0  Whitetail Either Sex, Draw 170	0	0	0	0	0	0	0	0	0	0			
Whitetail Either Sex, Youth 33  Muzzleloader, Gen Res + Youth 0  Muzzleloader, LO/Ten 0  HOL 86  STWD Archery, Gen Res 113  STWD Archery, LO/Ten 19  STWD Archery, Youth 0  WTAO, Gen Res 0  WTAO, Youth 0  Whitetail Either Sex, Draw 170	71	0	0	0	0	0	0	0	0	293			
Muzzleloader, Gen Res + Youth         0           Muzzleloader, LO/Ten         0           HOL         86           STWD Archery, Gen Res         113           STWD Archery, LO/Ten         19           STWD Archery, Youth         0           WTAO, Gen Res         0           WTAO, Youth         0           Whitetail Either Sex, Draw         170	18	0	0	0	0	0	0	0	0	91			
Muzzleloader, LO/Ten 0  HOL 86  STWD Archery, Gen Res 113  STWD Archery, LO/Ten 19  STWD Archery, Youth 0  WTAO, Gen Res 0  WTAO, Youth 0  Whitetail Either Sex, Draw 170	0	0	0	0	0	0	0	0	0	33			
HOL 86 STWD Archery, Gen Res 113 STWD Archery, LO/Ten 19 STWD Archery, Youth 0 WTAO, Gen Res 0 WTAO, Youth 0 Whitetail Either Sex, Draw 170	0	0	0	0	93	10	0	0	0	103			
STWD Archery, Gen Res 113 STWD Archery, LO/Ten 19 STWD Archery, Youth 0 WTAO, Gen Res 0 WTAO, Youth 0 Whitetail Either Sex, Draw 170	0	0	0	0	0	0	0	0	0	0			
STWD Archery, LO/Ten 19 STWD Archery, Youth 0 WTAO, Gen Res 0 WTAO, Youth 0 Whitetail Either Sex, Draw 170	21	0	0	0	171	21	0	0	0	299			
STWD Archery, Youth 0 WTAO, Gen Res 0 WTAO, Youth 0 Whitetail Either Sex, Draw 170	12	6	6	0	161	6	0	0	0	304			
WTAO, Gen Res 0 WTAO, Youth 0 Whitetail Either Sex, Draw 170	6	0	0	0	19	0	0	0	0	44			
WTAO, Youth 0 Whitetail Either Sex, Draw 170	0	0	0	0	20	0	0	0	0	20			
Whitetail Either Sex, Draw 170	423	16	39	63	0	0	0	0	0	541			
, , , , , , , , , , , , , , , , , , , ,	31	0	31	31	0	0	0	0	0	93			
Whitestail Either Cov. Lefterren	0	28	0	17	0	0	0	0	0	215			
Willetan Either Sex, Lettover 0	0	0	0	0	0	0	0	0	0	0			
Muzzleloader, Draw 27	0	0	0	0	0	0	0	0	0	27			
Muzzleloader, Leftover 0	0	0	0	0	0	0	0	0	0	0			
Muzzleloader, ESES 0	0	0	0	0	7	0	0	0	0	7			
HOL 28	0	0	0	0	9	0	0	0	0	37			
HOL Special 28	9	0	0	0	28	0	0	0	0	65			
HOL NR Tenant 12	0	0	0	0	23	0	0	0	0	35			
Archery, Draw 266	30	0	0	0	0	0	0	0	0	296			
Archery, Leftover 0	0	0	0	0	0	0	0	0	0	0			
Archery, ESES 15	0	0	0	0	0	0	0	0	0	15			
WTAO 0	406	0	0	0	0	0	0	0	0	406			
Resident 595	591	22	76	94	785	57	0	6	0	2,226			
Nonresident 546	445	28	0	17	67	0	0	0	0	1,103			
Total 1,141	1,036	50	76	111	852	57	0	6	0	3,329			

			Whitetail					Mule Deer			Total
Permit Type	Antlered Buck	Adult Doe	Shed Buck	Male Fawn	Female Fawn	Antlered Buck	Adult Doe	Shed Buck	Male Fawn	Female Fawn	- Total Harvest
Any Deer, Gen Res	39	6	0	0	0	89	6	0	0	0	140
Any Deer, LO/Ten	8	0	0	0	0	24	0	0	0	0	32
Any Deer, Youth	0	0	0	0	0	0	0	0	0	0	0
Whitetail Either Sex, Gen Res	198	40	8	0	8	0	0	0	0	0	254
Whitetail Either Sex, LO/Ten	28	28	0	0	0	0	0	0	0	0	56
Whitetail Either Sex, Youth	0	0	0	0	0	0	0	0	0	0	0
Muzzleloader, Gen Res + Youth	9	28	0	0	0	56	10	0	0	0	103
Muzzleloader, LO/Ten	0	0	0	0	0	0	10	0	0	0	10
HOL	21	0	0	0	0	62	0	0	0	0	83
STWD Archery, Gen Res	76	0	0	6	0	35	0	0	0	0	117
STWD Archery, LO/Ten	25	13	0	0	0	6	0	0	0	0	44
STWD Archery, Youth	0	0	0	0	0	0	0	0	0	0	0
WTAO, Gen Res	0	262	0	0	39	0	0	0	0	0	301
WTAO, Youth	0	0	0	0	0	0	0	0	0	0	0
Whitetail Either Sex, Draw	134	0	0	0	0	0	0	0	0	0	134
Whitetail Either Sex, Leftover	0	0	0	0	0	0	0	0	0	0	0
Muzzleloader, Draw	36	0	0	0	0	0	0	0	0	0	36
Muzzleloader, Leftover	0	0	0	0	0	0	0	0	0	0	0
Muzzleloader, ESES	0	0	0	0	0	0	0	0	0	0	0
HOL	0	0	0	0	0	0	0	0	0	0	0
HOL Special	0	0	0	0	0	18	0	0	0	0	18
HOL NR Tenant	0	0	0	0	0	0	0	0	0	0	0
Archery, Draw	64	0	0	0	0	0	0	0	0	0	64
Archery, Leftover	0	0	0	0	0	0	0	0	0	0	0
Archery, ESES	8	0	0	0	0	7	0	0	0	0	15
WTAO	0	32	16	0	0	0	0	0	0	0	48
Resident	404	377	8	6	47	272	26	0	0	0	1,140
Nonresident	242	32	16	0	0	25	0	0	0	0	315
Total	646	409	24	6	47	297	26	0	0	0	1,455

			Whitetail					Mule Deer			- Total
Permit Type	Antlered Buck	Adult Doe	Shed Buck	Male Fawn	Female Fawn	Antlered Buck	Adult Doe	Shed Buck	Male Fawn	Female Fawn	Harvest
Any Deer, Gen Res	103	6	0	0	0	44	6	0	0	0	159
Any Deer, LO/Ten	0	16	0	0	0	0	0	0	0	0	16
Any Deer, Youth	0	0	0	0	0	0	0	0	0	0	0
Whitetail Either Sex, Gen Res	619	171	0	33	8	0	0	0	0	0	831
Whitetail Either Sex, LO/Ten	229	83	0	0	0	0	0	0	0	0	312
Whitetail Either Sex, Youth	133	67	0	0	34	0	0	0	0	0	234
Muzzleloader, Gen Res + Youth	0	0	0	0	0	0	0	0	0	0	0
Muzzleloader, LO/Ten	0	0	0	0	0	9	0	0	0	0	9
HOL	73	31	0	0	11	10	0	0	0	0	125
STWD Archery, Gen Res	111	12	0	0	0	0	0	0	0	0	123
STWD Archery, LO/Ten	13	0	0	0	0	0	0	0	0	0	13
STWD Archery, Youth	0	0	0	0	0	0	0	0	0	0	0
WTAO, Gen Res	0	859	8	100	54	0	0	0	0	0	1,021
WTAO, Youth	0	31	0	0	0	0	0	0	0	0	31
Whitetail Either Sex, Draw	199	34	0	0	0	0	0	0	0	0	233
Whitetail Either Sex, Leftover	0	0	0	0	0	0	0	0	0	0	0
Muzzleloader, Draw	45	0	0	0	0	0	0	0	0	0	45
Muzzleloader, Leftover	0	0	0	0	0	0	0	0	0	0	0
Muzzleloader, ESES	0	0	0	0	0	0	0	0	0	0	0
HOL	18	9	0	0	0	9	0	0	0	0	36
HOL Special	28	9	0	0	0	0	0	0	0	0	37
HOL NR Tenant	70	12	0	0	0	0	0	0	0	0	82
Archery, Draw	365	45	0	0	0	0	0	0	0	0	410
Archery, Leftover	0	0	0	0	0	0	0	0	0	0	0
Archery, ESES	0	0	0	0	0	13	0	0	0	0	13
WTAO	0	449	0	69	18	0	0	0	0	0	536
Resident	1,281	1,276	8	133	107	63	6	0	0	0	2,874
Nonresident	725	558	0	69	18	22	0	0	0	0	1,392
Total	2,006	1,834	8	202	125	85	6	0	0	0	4,266

			Whitetail					Mule Deer			Total
Permit Type	Antlered Buck	Adult Doe	Shed Buck	Male Fawn	Female Fawn	Antlered Buck	Adult Doe	Shed Buck	Male Fawn	Female Fawn	Harvest
Any Deer, Gen Res	39	0	0	0	0	6	0	0	0	0	45
Any Deer, LO/Ten	0	0	0	0	0	0	0	0	0	0	0
Any Deer, Youth	0	0	0	0	0	0	0	0	0	0	0
Whitetail Either Sex, Gen Res	620	273	8	25	0	0	0	0	0	0	926
Whitetail Either Sex, LO/Ten	156	92	9	9	0	0	0	0	0	0	266
Whitetail Either Sex, Youth	67	34	0	0	0	0	0	0	0	0	101
Muzzleloader, Gen Res + Youth	0	0	0	0	0	0	0	0	0	0	0
Muzzleloader, LO/Ten	0	0	0	0	0	0	0	0	0	0	0
HOL	31	0	0	0	0	0	0	0	0	0	31
STWD Archery, Gen Res	53	6	0	0	0	0	0	0	0	0	59
STWD Archery, LO/Ten	13	0	0	0	0	0	0	0	0	0	13
STWD Archery, Youth	20	0	0	0	0	0	0	0	0	0	20
WTAO, Gen Res	0	529	8	39	55	0	0	0	0	0	631
WTAO, Youth	0	62	0	0	0	0	0	0	0	0	62
Whitetail Either Sex, Draw	115	19	0	0	0	0	0	0	0	0	134
Whitetail Either Sex, Leftover	0	0	0	0	0	0	0	0	0	0	0
Muzzleloader, Draw	36	0	0	0	0	0	0	0	0	0	36
Muzzleloader, Leftover	0	0	0	0	0	0	0	0	0	0	0
Muzzleloader, ESES	0	0	0	0	0	0	0	0	0	0	0
HOL	0	0	0	0	0	0	0	0	0	0	0
HOL Special	18	9	0	0	0	0	0	0	0	0	27
HOL NR Tenant	0	0	0	0	0	0	0	0	0	0	0
Archery, Draw	134	0	0	0	0	0	0	0	0	0	134
Archery, Leftover	0	0	0	0	0	0	0	0	0	0	0
Archery, ESES	0	0	0	0	0	0	0	0	0	0	0
WTAO	0	162	0	0	17	0	0	0	0	0	179
Resident	999	996	25	73	55	6	0	0	0	0	2,154
Nonresident	303	190	0	0	17	0	0	0	0	0	510
Total	1,302	1,186	25	73	72	6	0	0	0	0	2,664

			Whitetail					Mule Deer			- Total
Permit Type	Antlered Buck	Adult Doe	Shed Buck	Male Fawn	Female Fawn	Antlered Buck	Adult Doe	Shed Buck	Male Fawn	Female Fawn	Harvest
Any Deer, Gen Res	19	6	0	0	0	13	0	0	0	0	38
Any Deer, LO/Ten	8	8	0	0	0	0	8	0	0	0	24
Any Deer, Youth	0	0	0	0	0	0	0	0	0	0	0
Whitetail Either Sex, Gen Res	526	154	0	8	24	0	0	0	0	0	712
Whitetail Either Sex, LO/Ten	219	38	0	0	0	0	0	0	0	0	257
Whitetail Either Sex, Youth	67	34	0	0	0	0	0	0	0	0	101
Muzzleloader, Gen Res + Youth	0	0	0	0	0	0	0	0	0	0	0
Muzzleloader, LO/Ten	0	0	0	0	0	0	0	0	0	0	0
HOL	58	34	0	0	0	11	0	0	0	0	103
STWD Archery, Gen Res	87	19	0	0	0	0	0	0	0	0	106
STWD Archery, LO/Ten	19	0	0	0	0	0	0	0	0	0	19
STWD Archery, Youth	0	0	0	0	0	0	0	0	0	0	0
WTAO, Gen Res	0	801	8	23	23	0	0	0	0	0	855
WTAO, Youth	0	31	0	0	0	0	0	0	0	0	31
Whitetail Either Sex, Draw	217	0	0	0	0	0	0	0	0	0	217
Whitetail Either Sex, Leftover	11	0	0	0	0	0	0	0	0	0	11
Muzzleloader, Draw	18	0	0	0	0	0	0	0	0	0	18
Muzzleloader, Leftover	0	0	0	0	0	0	0	0	0	0	0
Muzzleloader, ESES	0	0	0	0	0	0	0	0	0	0	0
HOL	28	0	0	0	0	0	0	0	0	0	28
HOL Special	18	18	0	0	0	0	0	0	0	0	36
HOL NR Tenant	0	0	0	0	0	0	0	0	0	0	0
Archery, Draw	183	15	0	0	0	0	0	0	0	0	198
Archery, Leftover	30	0	0	0	0	0	0	0	0	0	30
Archery, ESES	0	0	0	0	0	0	0	0	0	0	0
WTAO	0	323	17	17	0	0	0	0	0	0	357
Resident	1,003	1,125	8	31	47	24	8	0	0	0	2,246
Nonresident	505	356	17	17	0	0	0	0	0	0	895
Total	1,508	1,481	25	48	47	24	8	0	0	0	3,141

			Whitetail					Mule Deer			Total
Permit Type	Antlered Buck	Adult Doe	Shed Buck	Male Fawn	Female Fawn	Antlered Buck	Adult Doe	Shed Buck	Male Fawn	Female Fawn	Harves
Any Deer, Gen Res	0	0	0	0	0	0	0	0	0	0	0
Any Deer, LO/Ten	0	0	0	0	0	0	0	0	0	0	0
Any Deer, Youth	0	0	0	0	0	0	0	0	0	0	0
Whitetail Either Sex, Gen Res	541	226	8	0	8	0	0	0	0	0	783
Whitetail Either Sex, LO/Ten	356	84	9	9	0	10	0	0	0	0	468
Whitetail Either Sex, Youth	233	67	0	0	34	0	0	0	0	0	334
Muzzleloader, Gen Res + Youth	0	0	0	0	0	0	0	0	0	0	0
Muzzleloader, LO/Ten	0	0	0	0	0	0	0	0	0	0	0
HOL	10	21	0	0	0	0	0	0	0	0	31
STWD Archery, Gen Res	82	12	0	0	0	0	0	0	0	0	94
STWD Archery, LO/Ten	25	0	0	6	0	0	0	0	0	0	31
STWD Archery, Youth	0	20	0	0	0	0	0	0	0	0	20
WTAO, Gen Res	0	461	8	70	16	0	0	0	0	0	555
WTAO, Youth	0	93	0	31	31	0	0	0	0	0	155
Whitetail Either Sex, Draw	50	8	0	0	0	0	0	0	0	0	58
Whitetail Either Sex, Leftover	0	0	0	0	0	0	0	0	0	0	0
Muzzleloader, Draw	9	0	0	0	0	0	0	0	0	0	9
Muzzleloader, Leftover	0	0	0	0	0	0	0	0	0	0	0
Muzzleloader, ESES	0	0	0	0	0	0	0	0	0	0	0
HOL	9	0	0	0	0	0	0	0	0	0	9
HOL Special	9	0	0	0	0	0	0	0	0	0	9
HOL NR Tenant	0	0	0	0	0	0	0	0	0	0	0
Archery, Draw	85	0	0	0	0	0	0	0	0	0	85
Archery, Leftover	20	0	0	0	0	0	0	0	0	0	20
Archery, ESES	0	0	0	0	0	0	0	0	0	0	0
WTAO	0	43	22	0	0	0	0	0	0	0	65
Resident	1,247	984	25	116	89	10	0	0	0	0	2,471
Nonresident	182	51	22	0	0	0	0	0	0	0	255
Total	1,429	1,035	47	116	89	10	0	0	0	0	2,726

			Whitetail					Mule Deer			- Total
Permit Type	Antlered Buck	Adult Doe	Shed Buck	Male Fawn	Female Fawn	Antlered Buck	Adult Doe	Shed Buck	Male Fawn	Female Fawn	Harvest
Any Deer, Gen Res	6	6	0	0	0	0	0	0	0	0	12
Any Deer, LO/Ten	0	0	0	0	0	0	0	0	0	0	0
Any Deer, Youth	0	0	0	0	0	0	0	0	0	0	0
Whitetail Either Sex, Gen Res	857	304	16	24	24	8	0	0	0	0	1,233
Whitetail Either Sex, LO/Ten	220	129	0	19	9	9	0	0	0	0	386
Whitetail Either Sex, Youth	33	34	0	0	0	0	0	0	0	0	67
Muzzleloader, Gen Res + Youth	0	0	0	0	0	0	0	0	0	0	0
Muzzleloader, LO/Ten	0	0	0	0	0	0	0	0	0	0	0
HOL	31	21	0	0	0	0	0	0	0	0	52
STWD Archery, Gen Res	70	12	0	0	0	6	0	0	0	0	88
STWD Archery, LO/Ten	19	0	0	0	0	0	0	0	0	0	19
STWD Archery, Youth	0	0	0	0	0	0	0	0	0	0	0
WTAO, Gen Res	0	946	39	78	85	0	0	0	0	0	1,148
WTAO, Youth	0	0	0	0	31	0	0	0	0	0	31
Whitetail Either Sex, Draw	350	17	8	0	0	0	0	0	0	0	375
Whitetail Either Sex, Leftover	0	0	0	0	0	0	0	0	0	0	0
Muzzleloader, Draw	27	0	0	0	0	0	0	0	0	0	27
Muzzleloader, Leftover	0	0	0	0	0	0	0	0	0	0	0
Muzzleloader, ESES	0	0	0	0	0	0	0	0	0	0	0
HOL	25	0	0	0	11	0	0	0	0	0	36
HOL Special	37	0	0	0	0	0	9	0	0	0	46
HOL NR Tenant	23	0	0	0	0	0	0	0	0	0	23
Archery, Draw	388	36	0	0	0	0	0	0	0	0	424
Archery, Leftover	0	0	0	0	0	0	0	0	0	0	0
Archery, ESES	0	0	0	0	0	0	0	0	0	0	0
WTAO	0	351	18	18	19	0	0	0	0	0	406
Resident	1,236	1,452	55	121	149	23	0	0	0	0	3,036
Nonresident	850	404	26	18	30	0	9	0	0	0	1,337
Total	2,086	1,856	81	139	179	23	9	0	0	0	4,373

			Whitetail					Mule Deer			Total
Permit Type	Antlered Buck	Adult Doe	Shed Buck	Male Fawn	Female Fawn	Antlered Buck	Adult Doe	Shed Buck	Male Fawn	Female Fawn	Harves
Any Deer, Gen Res	0	0	0	0	0	0	0	0	0	0	0
Any Deer, LO/Ten	0	0	0	0	0	0	0	0	0	0	0
Any Deer, Youth	0	0	0	0	0	0	0	0	0	0	0
Whitetail Either Sex, Gen Res	1,236	337	8	32	24	0	0	0	0	0	1,637
Whitetail Either Sex, LO/Ten	374	122	0	28	9	0	0	0	0	0	533
Whitetail Either Sex, Youth	100	34	0	34	0	0	0	0	0	0	168
Muzzleloader, Gen Res + Youth	0	0	0	0	0	0	0	0	0	0	0
Muzzleloader, LO/Ten	0	0	0	0	0	0	0	0	0	0	0
HOL	62	10	0	0	0	0	0	0	0	0	72
STWD Archery, Gen Res	88	6	0	0	0	0	0	0	0	0	94
STWD Archery, LO/Ten	6	0	0	0	0	0	0	0	0	0	6
STWD Archery, Youth	0	0	0	0	0	0	0	0	0	0	0
WTAO, Gen Res	0	794	0	23	31	0	0	0	0	0	848
WTAO, Youth	0	0	0	0	31	0	0	0	0	0	31
Whitetail Either Sex, Draw	205	37	0	0	0	0	0	0	0	0	242
Whitetail Either Sex, Leftover	0	0	0	0	0	0	0	0	0	0	0
Muzzleloader, Draw	36	0	0	0	0	0	0	0	0	0	36
Muzzleloader, Leftover	0	0	0	0	0	0	0	0	0	0	0
Muzzleloader, ESES	0	0	0	0	0	0	0	0	0	0	0
HOL	9	0	0	0	0	9	0	0	0	0	18
HOL Special	37	9	0	0	0	0	0	0	0	0	46
HOL NR Tenant	0	0	0	0	0	0	0	0	0	0	0
Archery, Draw	303	22	8	0	0	0	0	0	0	0	333
Archery, Leftover	0	0	0	0	0	0	0	0	0	0	0
Archery, ESES	0	0	0	0	0	0	0	0	0	0	0
WTAO	0	162	32	0	17	0	0	0	0	0	211
Resident	1,866	1,303	8	117	95	0	0	0	0	0	3,389
Nonresident	590	230	40	0	17	9	0	0	0	0	886
Total	2,456	1,533	48	117	112	9	0	0	0	0	4,275

			Whitetail					Mule Deer			- Total
Permit Type	Antlered Buck	Adult Doe	Shed Buck	Male Fawn	Female Fawn	Antlered Buck	Adult Doe	Shed Buck	Male Fawn	Female Fawn	Harvest
Any Deer, Gen Res	0	0	0	0	0	0	0	0	0	0	0
Any Deer, LO/Ten	0	0	0	0	0	0	0	0	0	0	0
Any Deer, Youth	0	0	0	0	0	0	0	0	0	0	0
Whitetail Either Sex, Gen Res	1,022	154	24	41	8	0	0	0	0	0	1,249
Whitetail Either Sex, LO/Ten	292	66	9	0	0	0	0	0	0	0	367
Whitetail Either Sex, Youth	166	67	0	0	0	0	0	0	0	0	233
Muzzleloader, Gen Res + Youth	0	0	0	0	0	0	0	0	0	0	0
Muzzleloader, LO/Ten	0	0	0	0	0	0	0	0	0	0	0
HOL	93	41	0	0	0	0	0	0	0	0	134
STWD Archery, Gen Res	76	0	0	0	0	0	0	0	0	0	76
STWD Archery, LO/Ten	32	6	6	0	0	0	0	0	0	0	44
STWD Archery, Youth	0	0	0	0	0	0	0	0	0	0	0
WTAO, Gen Res	0	419	15	46	61	0	0	0	0	0	541
WTAO, Youth	0	31	0	0	0	0	0	0	0	0	31
Whitetail Either Sex, Draw	125	17	0	0	0	0	0	0	0	0	142
Whitetail Either Sex, Leftover	0	0	0	0	0	0	0	0	0	0	0
Muzzleloader, Draw	24	11	0	0	0	0	0	0	0	0	35
Muzzleloader, Leftover	0	0	0	0	0	0	0	0	0	0	0
Muzzleloader, ESES	0	0	0	0	0	0	0	0	0	0	0
HOL	64	9	0	0	0	0	0	0	0	0	73
HOL Special	18	9	0	0	0	0	0	0	0	0	27
HOL NR Tenant	12	0	0	0	0	0	0	0	0	0	12
Archery, Draw	267	15	8	7	0	0	0	0	0	0	297
Archery, Leftover	0	0	0	0	0	0	0	0	0	0	0
Archery, ESES	0	0	0	0	0	0	0	0	0	0	0
WTAO	0	162	0	0	0	0	0	0	0	0	162
Resident	1,681	784	54	87	69	0	0	0	0	0	2,675
Nonresident	510	223	8	7	0	0	0	0	0	0	748
Total	2,191	1,007	62	94	69	0	0	0	0	0	3,423

			Whitetail					Mule Deer			T-4-1
Permit Type	Antlered Buck	Adult Doe	Shed Buck	Male Fawn	Female Fawn	Antlered Buck	Adult Doe	Shed Buck	Male Fawn	Female Fawn	- Total Harves
Any Deer, Gen Res	0	0	0	0	0	0	0	0	0	0	0
Any Deer, LO/Ten	0	0	0	0	0	0	0	0	0	0	0
Any Deer, Youth	0	0	0	0	0	0	0	0	0	0	0
Whitetail Either Sex, Gen Res	1,242	211	24	41	0	0	0	0	0	0	1,518
Whitetail Either Sex, LO/Ten	367	46	0	9	0	0	0	0	0	0	422
Whitetail Either Sex, Youth	67	34	0	67	0	0	0	0	0	0	168
Muzzleloader, Gen Res + Youth	0	0	0	0	0	0	0	0	0	0	0
Muzzleloader, LO/Ten	0	0	0	0	0	0	0	0	0	0	0
HOL	83	31	0	21	0	0	0	0	0	0	135
STWD Archery, Gen Res	63	13	0	0	0	0	0	0	0	0	76
STWD Archery, LO/Ten	0	0	0	0	0	0	0	0	0	0	0
STWD Archery, Youth	0	0	0	0	0	0	0	0	0	0	0
WTAO, Gen Res	0	750	0	75	60	0	0	0	0	0	885
WTAO, Youth	0	0	0	0	0	0	0	0	0	0	0
Whitetail Either Sex, Draw	50	0	8	17	0	0	0	0	0	0	75
Whitetail Either Sex, Leftover	0	0	0	0	0	0	0	0	0	0	0
Muzzleloader, Draw	18	0	9	0	0	0	0	0	0	0	27
Muzzleloader, Leftover	0	0	0	0	0	0	0	0	0	0	0
Muzzleloader, ESES	0	0	0	0	0	0	0	0	0	0	0
HOL	0	0	0	0	0	0	0	0	0	0	0
HOL Special	0	0	0	0	0	0	0	0	0	0	0
HOL NR Tenant	12	0	0	0	0	0	0	0	0	0	12
Archery, Draw	163	7	0	0	0	0	0	0	0	0	170
Archery, Leftover	0	0	0	0	0	0	0	0	0	0	0
Archery, ESES	0	0	0	0	0	0	0	0	0	0	0
WTAO	0	81	0	0	0	0	0	0	0	0	81
Resident	1,822	1,085	24	213	60	0	0	0	0	0	3,204
Nonresident	243	88	17	17	0	0	0	0	0	0	365
Total	2,065	1,173	41	230	60	0	0	0	0	0	3,569

			Whitetail					Mule Deer			Total
Permit Type	Antlered Buck	Adult Doe	Shed Buck	Male Fawn	Female Fawn	Antlered Buck	Adult Doe	Shed Buck	Male Fawn	Female Fawn	Harvest
Any Deer, Gen Res	0	0	0	0	0	0	0	0	0	0	0
Any Deer, LO/Ten	0	0	0	0	0	0	0	0	0	0	0
Any Deer, Youth	0	0	0	0	0	0	0	0	0	0	0
Whitetail Either Sex, Gen Res	2,807	798	41	107	50	0	0	0	0	0	3,803
Whitetail Either Sex, LO/Ten	1,027	238	28	29	0	0	0	0	0	0	1,322
Whitetail Either Sex, Youth	599	270	0	34	0	0	0	0	0	0	903
Muzzleloader, Gen Res + Youth	0	0	0	0	0	0	0	0	0	0	0
Muzzleloader, LO/Ten	0	0	0	0	0	0	0	0	0	0	0
HOL	166	52	0	21	0	0	0	0	0	0	239
STWD Archery, Gen Res	164	35	0	0	0	0	0	0	0	0	199
STWD Archery, LO/Ten	38	13	0	0	0	0	0	0	0	0	51
STWD Archery, Youth	20	0	0	0	0	0	0	0	0	0	20
WTAO, Gen Res	0	2,738	53	222	207	0	0	0	0	0	3,220
WTAO, Youth	0	218	0	31	0	0	0	0	0	0	249
Whitetail Either Sex, Draw	474	35	0	0	0	0	0	0	0	0	509
Whitetail Either Sex, Leftover	0	0	0	0	0	0	0	0	0	0	0
Muzzleloader, Draw	90	0	0	0	0	0	0	0	0	0	90
Muzzleloader, Leftover	0	0	0	0	0	0	0	0	0	0	0
Muzzleloader, ESES	0	0	0	0	0	0	0	0	0	0	0
HOL	147	19	0	0	0	0	0	0	0	0	166
HOL Special	129	18	0	0	0	0	0	0	0	0	147
HOL NR Tenant	70	24	0	0	0	0	0	0	0	0	94
Archery, Draw	974	93	15	0	0	0	0	0	0	0	1,082
Archery, Leftover	0	0	0	0	0	0	0	0	0	0	0
Archery, ESES	0	0	0	0	0	0	0	0	0	0	0
WTAO	0	1,149	17	34	52	0	0	0	0	0	1,252
Resident	4,821	4,362	122	444	257	0	0	0	0	0	10,006
Nonresident	1,884	1,338	32	34	52	0	0	0	0	0	3,340
Total	6,705	5,700	154	478	309	0	0	0	0	0	13,346

			Whitetail					Mule Deer			Total
Permit Type	Antlered Buck	Adult Doe	Shed Buck	Male Fawn	Female Fawn	Antlered Buck	Adult Doe	Shed Buck	Male Fawn	Female Fawn	Harvest
Any Deer, Gen Res	0	0	0	0	0	0	0	0	0	0	0
Any Deer, LO/Ten	0	0	0	0	0	0	0	0	0	0	0
Any Deer, Youth	0	0	0	0	0	0	0	0	0	0	0
Whitetail Either Sex, Gen Res	1,094	280	0	33	25	0	0	0	0	0	1,432
Whitetail Either Sex, LO/Ten	443	89	0	0	10	0	0	0	0	0	542
Whitetail Either Sex, Youth	233	34	0	0	0	0	0	0	0	0	267
Muzzleloader, Gen Res + Youth	0	0	0	0	0	0	0	0	0	0	0
Muzzleloader, LO/Ten	0	0	0	0	0	0	0	0	0	0	0
HOL	124	21	0	10	0	0	0	0	0	0	155
STWD Archery, Gen Res	29	18	0	0	0	0	0	0	0	0	47
STWD Archery, LO/Ten	19	0	0	0	6	0	0	0	0	0	25
STWD Archery, Youth	0	0	0	0	0	0	0	0	0	0	0
WTAO, Gen Res	0	1,174	0	78	39	0	0	0	0	0	1,291
WTAO, Youth	0	62	0	0	0	0	0	0	0	0	62
Whitetail Either Sex, Draw	359	17	0	0	0	0	0	0	0	0	376
Whitetail Either Sex, Leftover	22	0	0	0	0	0	0	0	0	0	22
Muzzleloader, Draw	61	10	0	0	0	0	0	0	0	0	71
Muzzleloader, Leftover	0	0	0	0	0	0	0	0	0	0	0
Muzzleloader, ESES	0	0	0	0	0	0	0	0	0	0	0
HOL	147	19	0	0	0	0	0	0	0	0	166
HOL Special	37	0	0	0	0	0	0	0	0	0	37
HOL NR Tenant	23	12	0	0	0	0	0	0	0	0	35
Archery, Draw	535	45	0	0	7	0	0	0	0	0	587
Archery, Leftover	30	0	0	0	0	0	0	0	0	0	30
Archery, ESES	0	0	0	0	0	0	0	0	0	0	0
WTAO	0	680	51	0	0	0	0	0	0	0	731
Resident	1,942	1,678	0	121	80	0	0	0	0	0	3,821
Nonresident	1,214	783	51	0	7	0	0	0	0	0	2,055
Total	3,156	2,461	51	121	87	0	0	0	0	0	5,876

			Whitetail					Mule Deer			Total
Permit Type	Antlered Buck	Adult Doe	Shed Buck	Male Fawn	Female Fawn	Antlered Buck	Adult Doe	Shed Buck	Male Fawn	Female Fawn	- Total Harves
Any Deer, Gen Res	0	0	0	0	0	0	0	0	0	0	0
Any Deer, LO/Ten	0	0	0	0	0	0	0	0	0	0	0
Any Deer, Youth	0	0	0	0	0	0	0	0	0	0	0
Whitetail Either Sex, Gen Res	328	82	0	8	16	0	0	0	0	0	434
Whitetail Either Sex, LO/Ten	101	28	0	9	0	0	0	0	0	0	138
Whitetail Either Sex, Youth	100	34	0	0	0	0	0	0	0	0	134
Muzzleloader, Gen Res + Youth	0	0	0	0	0	0	0	0	0	0	0
Muzzleloader, LO/Ten	0	0	0	0	0	0	0	0	0	0	0
HOL	0	0	0	0	0	0	0	0	0	0	0
STWD Archery, Gen Res	18	0	0	0	0	0	0	0	0	0	18
STWD Archery, LO/Ten	13	6	0	0	0	0	0	0	0	0	19
STWD Archery, Youth	0	0	0	0	0	0	0	0	0	0	0
WTAO, Gen Res	0	375	7	8	30	0	0	0	0	0	420
WTAO, Youth	0	0	0	0	0	0	0	0	0	0	0
Whitetail Either Sex, Draw	125	0	0	9	0	0	0	0	0	0	134
Whitetail Either Sex, Leftover	0	0	0	0	0	0	0	0	0	0	0
Muzzleloader, Draw	0	0	0	0	0	0	0	0	0	0	0
Muzzleloader, Leftover	0	0	0	0	0	0	0	0	0	0	0
Muzzleloader, ESES	0	0	0	0	0	0	0	0	0	0	0
HOL	0	0	0	0	0	0	0	0	0	0	0
HOL Special	9	0	0	0	0	0	0	0	0	0	9
HOL NR Tenant	0	0	0	0	0	0	0	0	0	0	0
Archery, Draw	57	14	0	0	0	0	0	0	0	0	71
Archery, Leftover	0	0	0	0	0	0	0	0	0	0	0
Archery, ESES	0	0	0	0	0	0	0	0	0	0	0
WTAO	0	114	0	0	0	0	0	0	0	0	114
Resident	560	525	7	25	46	0	0	0	0	0	1,163
Nonresident	191	128	0	9	0	0	0	0	0	0	328
Total	751	653	7	34	46	0	0	0	0	0	1,491

			Whitetail					Mule Deer			Total
Permit Type	Antlered Buck	Adult Doe	Shed Buck	Male Fawn	Female Fawn	Antlered Buck	Adult Doe	Shed Buck	Male Fawn	Female Fawn	Harves
Any Deer, Gen Res	0	0	0	0	0	0	0	0	0	0	0
Any Deer, LO/Ten	0	0	0	0	0	0	0	0	0	0	0
Any Deer, Youth	0	0	0	0	0	0	0	0	0	0	0
Whitetail Either Sex, Gen Res	2,340	677	33	73	16	8	0	0	0	0	3,147
Whitetail Either Sex, LO/Ten	803	123	9	19	28	0	0	0	0	0	982
Whitetail Either Sex, Youth	266	67	0	34	0	0	0	0	0	0	367
Muzzleloader, Gen Res + Youth	0	0	0	0	0	0	0	0	0	0	0
Muzzleloader, LO/Ten	0	0	0	0	0	0	0	0	0	0	0
HOL	101	22	11	0	0	0	0	0	0	0	134
STWD Archery, Gen Res	141	41	0	0	0	0	0	0	0	0	182
STWD Archery, LO/Ten	44	6	0	0	0	0	0	0	0	0	50
STWD Archery, Youth	20	0	0	0	0	0	0	0	0	0	20
WTAO, Gen Res	0	1,843	23	201	170	0	0	0	0	0	2,237
WTAO, Youth	0	93	31	0	0	0	0	0	0	0	124
Whitetail Either Sex, Draw	383	26	0	0	0	0	0	0	0	0	409
Whitetail Either Sex, Leftover	22	0	0	0	0	0	0	0	0	0	22
Muzzleloader, Draw	45	17	9	9	0	0	0	0	0	0	80
Muzzleloader, Leftover	7	0	0	0	0	0	0	0	0	0	7
Muzzleloader, ESES	0	0	0	0	0	0	0	0	0	0	0
HOL	46	0	0	0	0	0	0	0	0	0	46
HOL Special	55	18	0	0	0	0	0	0	0	0	73
HOL NR Tenant	0	12	0	0	0	0	0	0	0	0	12
Archery, Draw	654	74	0	0	0	0	0	0	0	0	728
Archery, Leftover	30	0	0	0	0	0	0	0	0	0	30
Archery, ESES	0	0	0	0	0	0	0	0	0	0	0
WTAO	0	761	0	34	17	0	0	0	0	0	812
Resident	3,715	2,872	107	327	214	8	0	0	0	0	7,243
Nonresident	1,242	908	9	43	17	0	0	0	0	0	2,219
Total	4,957	3,780	116	370	231	8	0	0	0	0	9,462

			Whitetail					Mule Deer			T-4-1
Permit Type	Antlered Buck	Adult Doe	Shed Buck	Male Fawn	Female Fawn	Antlered Buck	Adult Doe	Shed Buck	Male Fawn	Female Fawn	- Total Harves
Any Deer, Gen Res	0	0	0	0	0	0	0	0	0	0	0
Any Deer, LO/Ten	0	0	0	0	0	0	0	0	0	0	0
Any Deer, Youth	0	0	0	0	0	0	0	0	0	0	0
Whitetail Either Sex, Gen Res	1,375	605	16	90	16	0	0	0	0	0	2,102
Whitetail Either Sex, LO/Ten	334	153	0	0	9	0	0	0	0	0	496
Whitetail Either Sex, Youth	299	67	0	34	34	0	0	0	0	0	434
Muzzleloader, Gen Res + Youth	0	0	0	0	0	0	0	0	0	0	0
Muzzleloader, LO/Ten	0	0	0	0	0	0	0	0	0	0	0
HOL	166	31	0	10	11	0	0	0	0	0	218
STWD Archery, Gen Res	62	31	12	0	0	0	0	0	0	0	105
STWD Archery, LO/Ten	6	6	0	0	0	0	0	0	0	0	12
STWD Archery, Youth	41	0	0	0	0	0	0	0	0	0	41
WTAO, Gen Res	0	1,616	30	214	84	0	0	0	0	0	1,944
WTAO, Youth	0	93	31	0	0	0	0	0	0	0	124
Whitetail Either Sex, Draw	234	9	0	0	0	0	0	0	0	0	243
Whitetail Either Sex, Leftover	0	0	0	0	0	0	0	0	0	0	0
Muzzleloader, Draw	36	0	0	0	0	0	0	0	0	0	36
Muzzleloader, Leftover	7	0	0	0	0	0	0	0	0	0	7
Muzzleloader, ESES	0	0	0	0	0	0	0	0	0	0	0
HOL	9	0	0	0	0	0	0	0	0	0	9
HOL Special	9	0	0	0	0	0	0	0	0	0	9
HOL NR Tenant	12	0	0	0	0	0	0	0	0	0	12
Archery, Draw	346	28	0	0	0	0	0	0	0	0	374
Archery, Leftover	27	12	0	0	0	0	0	0	0	0	39
Archery, ESES	0	0	0	0	0	0	0	0	0	0	0
WTAO	0	437	17	0	0	0	0	0	0	0	454
Resident	2,283	2,602	89	348	154	0	0	0	0	0	5,476
Nonresident	680	486	17	0	0	0	0	0	0	0	1,183
Total	2,963	3,088	106	348	154	0	0	0	0	0	6,659

			Whitetail					Mule Deer			Total
Permit Type	Antlered Buck	Adult Doe	Shed Buck	Male Fawn	Female Fawn	Antlered Buck	Adult Doe	Shed Buck	Male Fawn	Female Fawn	Harvest
Any Deer, Gen Res	19	0	0	0	0	0	0	0	0	0	19
Any Deer, LO/Ten	8	0	0	0	0	0	0	0	0	0	8
Any Deer, Youth	0	0	0	0	0	0	0	0	0	0	0
Whitetail Either Sex, Gen Res	579	124	0	0	8	0	0	0	0	0	711
Whitetail Either Sex, LO/Ten	138	28	0	0	0	0	0	0	0	0	166
Whitetail Either Sex, Youth	100	0	0	0	0	0	0	0	0	0	100
Muzzleloader, Gen Res + Youth	0	0	0	0	0	0	0	0	0	0	0
Muzzleloader, LO/Ten	0	0	0	0	0	0	0	0	0	0	0
HOL	83	10	0	0	0	0	0	0	0	0	93
STWD Archery, Gen Res	64	6	0	0	0	0	0	0	0	0	70
STWD Archery, LO/Ten	6	0	0	0	0	0	0	0	0	0	6
STWD Archery, Youth	0	0	0	0	0	0	0	0	0	0	0
WTAO, Gen Res	0	426	0	24	8	0	0	0	0	0	458
WTAO, Youth	0	0	0	0	0	0	0	0	0	0	0
Whitetail Either Sex, Draw	233	17	0	0	0	0	0	0	0	0	250
Whitetail Either Sex, Leftover	55	0	0	0	0	0	0	0	0	0	55
Muzzleloader, Draw	63	8	0	0	0	0	0	0	0	0	71
Muzzleloader, Leftover	7	0	0	0	0	0	0	0	0	0	7
Muzzleloader, ESES	7	0	0	0	0	0	0	0	0	0	7
HOL	110	0	0	0	0	0	0	0	0	0	110
HOL Special	18	0	0	0	0	0	0	0	0	0	18
HOL NR Tenant	12	0	0	0	0	0	0	0	0	0	12
Archery, Draw	332	21	0	0	0	0	0	0	0	0	353
Archery, Leftover	30	0	0	0	0	0	0	0	0	0	30
Archery, ESES	0	0	0	0	0	0	0	0	0	0	0
WTAO	0	260	0	0	50	0	0	0	0	0	310
Resident	997	594	0	24	16	0	0	0	0	0	1,631
Nonresident	867	306	0	0	50	0	0	0	0	0	1,223
Total	1,864	900	0	24	66	0	0	0	0	0	2,854

			Whitetail					Mule Deer			- Total
Permit Type	Antlered Buck	Adult Doe	Shed Buck	Male Fawn	Female Fawn	Antlered Buck	Adult Doe	Shed Buck	Male Fawn	Female Fawn	Harvest
Any Deer, Gen Res	26	6	0	6	0	76	6	0	0	0	120
Any Deer, LO/Ten	0	0	0	0	0	16	0	0	0	0	16
Any Deer, Youth	30	0	0	0	0	15	0	0	0	0	45
Whitetail Either Sex, Gen Res	506	100	25	17	8	8	0	0	0	0	664
Whitetail Either Sex, LO/Ten	110	9	0	0	0	0	0	0	0	0	119
Whitetail Either Sex, Youth	100	0	0	0	0	0	0	0	0	0	100
Muzzleloader, Gen Res + Youth	18	9	0	0	0	37	0	0	0	0	64
Muzzleloader, LO/Ten	0	0	0	0	0	9	0	0	0	0	9
HOL	104	0	0	0	11	93	0	0	0	0	208
STWD Archery, Gen Res	98	0	0	0	0	31	0	0	0	0	129
STWD Archery, LO/Ten	38	0	0	0	0	0	0	0	0	0	38
STWD Archery, Youth	20	0	0	0	0	0	0	0	0	0	20
WTAO, Gen Res	0	270	0	23	30	0	0	0	0	0	323
WTAO, Youth	0	0	0	0	0	0	0	0	0	0	0
Whitetail Either Sex, Draw	189	45	0	0	0	0	0	0	0	0	234
Whitetail Either Sex, Leftover	22	0	0	0	0	0	0	0	0	0	22
Muzzleloader, Draw	27	0	0	0	0	0	0	0	0	0	27
Muzzleloader, Leftover	0	0	0	0	0	0	0	0	0	0	0
Muzzleloader, ESES	0	0	0	0	0	30	0	0	0	0	30
HOL	28	0	0	0	0	18	0	0	0	0	46
HOL Special	0	0	0	0	0	37	9	0	0	0	46
HOL NR Tenant	12	0	0	0	0	0	0	0	0	0	12
Archery, Draw	71	0	7	0	0	0	0	0	0	0	78
Archery, Leftover	10	9	0	0	0	0	0	0	0	0	19
Archery, ESES	8	0	0	0	0	0	0	0	0	0	8
WTAO	0	95	0	19	0	0	0	0	0	0	114
Resident	1,050	394	25	46	49	285	6	0	0	0	1,855
Nonresident	367	149	7	19	0	85	9	0	0	0	636
Total	1,417	543	32	65	49	370	15	0	0	0	2,491

Permit Type	Whitetail					Mule Deer					
	Antlered Buck	Adult Doe	Shed Buck	Male Fawn	Female Fawn	Antlered Buck	Adult Doe	Shed Buck	Male Fawn	Female Fawn	- Total Harvest
Any Deer, Gen Res	6	0	0	0	0	25	6	0	0	0	37
Any Deer, LO/Ten	16	0	0	0	0	0	0	0	0	0	16
Any Deer, Youth	0	0	0	0	0	15	0	0	0	0	15
Whitetail Either Sex, Gen Res	157	17	0	8	0	0	0	0	0	0	182
Whitetail Either Sex, LO/Ten	46	0	0	0	0	0	0	0	0	0	46
Whitetail Either Sex, Youth	33	34	0	0	0	0	0	0	0	0	67
Muzzleloader, Gen Res + Youth	9	0	0	0	0	9	0	0	0	0	18
Muzzleloader, LO/Ten	0	0	0	0	0	9	0	0	0	0	9
HOL	41	0	0	0	0	10	0	0	0	0	51
STWD Archery, Gen Res	47	0	0	0	0	0	0	0	0	0	47
STWD Archery, LO/Ten	6	0	0	0	0	0	0	0	0	0	6
STWD Archery, Youth	0	0	0	0	0	0	0	0	0	0	0
WTAO, Gen Res	0	0	0	0	0	0	0	0	0	0	0
WTAO, Youth	0	0	0	0	0	0	0	0	0	0	0
Whitetail Either Sex, Draw	58	0	0	0	0	0	0	0	0	0	58
Whitetail Either Sex, Leftover	11	0	0	0	0	0	0	0	0	0	11
Muzzleloader, Draw	0	0	0	0	0	0	0	0	0	0	0
Muzzleloader, Leftover	0	0	0	0	0	0	0	0	0	0	0
Muzzleloader, ESES	0	0	0	0	0	0	0	0	0	0	0
HOL	0	0	0	0	0	0	0	0	0	0	0
HOL Special	0	0	0	0	0	0	0	0	0	0	0
HOL NR Tenant	0	0	0	0	0	0	0	0	0	0	0
Archery, Draw	28	0	0	0	0	0	0	0	0	0	28
Archery, Leftover	0	0	0	0	0	0	0	0	0	0	0
Archery, ESES	0	0	0	0	0	0	0	0	0	0	0
WTAO	0	0	0	0	0	0	0	0	0	0	0
Resident	361	51	0	8	0	68	6	0	0	0	494
Nonresident	97	0	0	0	0	0	0	0	0	0	97
Total	458	51	0	8	0	68	6	0	0	0	591

Permit Type	Whitetail					Mule Deer					
	Antlered Buck	Adult Doe	Shed Buck	Male Fawn	Female Fawn	Antlered Buck	Adult Doe	Shed Buck	Male Fawn	Female Fawn	- Total Harves
Any Deer, Gen Res	0	0	0	0	0	0	0	0	0	0	0
Any Deer, LO/Ten	0	0	0	0	0	0	0	0	0	0	0
Any Deer, Youth	0	0	0	0	0	0	0	0	0	0	0
Whitetail Either Sex, Gen Res	1,085	289	48	88	0	0	0	0	0	0	1,510
Whitetail Either Sex, LO/Ten	156	46	9	0	0	0	0	0	0	0	211
Whitetail Either Sex, Youth	166	0	0	0	0	0	0	0	0	0	166
Muzzleloader, Gen Res + Youth	0	0	0	0	0	0	0	0	0	0	0
Muzzleloader, LO/Ten	0	0	0	0	0	0	0	0	0	0	0
HOL	31	0	0	0	0	0	0	0	0	0	31
STWD Archery, Gen Res	133	30	12	6	0	0	6	0	0	0	187
STWD Archery, LO/Ten	6	0	0	0	0	0	0	0	0	0	6
STWD Archery, Youth	0	0	0	0	0	0	0	0	0	0	0
WTAO, Gen Res	0	1,000	31	78	78	0	0	0	0	0	1,187
WTAO, Youth	0	93	0	0	0	0	0	0	0	0	93
Whitetail Either Sex, Draw	8	0	0	0	0	0	0	0	0	0	8
Whitetail Either Sex, Leftover	0	0	0	0	0	0	0	0	0	0	0
Muzzleloader, Draw	9	0	0	0	0	0	0	0	0	0	9
Muzzleloader, Leftover	0	0	0	0	0	0	0	0	0	0	0
Muzzleloader, ESES	0	0	0	0	0	0	0	0	0	0	0
HOL	0	0	0	0	8	0	0	0	0	0	8
HOL Special	0	0	0	0	0	0	0	0	0	0	0
HOL NR Tenant	0	0	0	0	0	0	0	0	0	0	0
Archery, Draw	49	0	0	0	0	0	0	0	0	0	49
Archery, Leftover	0	0	0	0	0	0	0	0	0	0	0
Archery, ESES	0	0	0	0	0	0	0	0	0	0	0
WTAO	0	49	0	33	17	0	0	0	0	0	99
Resident	1,577	1,458	100	172	78	0	6	0	0	0	3,391
Nonresident	66	49	0	33	25	0	0	0	0	0	173
Total	1,643	1,507	100	205	103	0	6	0	0	0	3,564