2018-19 BOBCAT PELT TAGGING REPORT

PERFORMANCE REPORT STATEWIDE WILDLIFE RESEARCH AND SURVEYS

A Contribution of Pittman-Robertson Funds Federal Aid in Wildlife Restoration

Grant W-39-R-25

Kansas Department of Wildlife, Parks and Tourism

Brad Loveless Secretary

Prepared by

Matt Peek Furbearer Biologist

Jake George Wildlife Division Director Rich Schultheis Wildlife Research Supervisor







2018-19 BOBCAT PELT TAGGING REPORT



Prepared by Matt Peek, Furbearer Biologist

An enumeration of bobcats taken in Kansas has been conducted annually since 1978. This project is accomplished with tags provided by the U.S. Fish and Wildlife Service, Office of Management Authority, under the CITES Export Tag Program. In 2018, Kansas used yellow "KS BCAT" tags below number 73380. A total of 137 KDWPT employees and offices were issued tags for the 2018-19 furharvesting season.

CITES tags were affixed to the pelts of 3065 bobcats taken in Kansas during the furharvesting season. This included 4 bobcats confiscated by KDWPT. This was a 21% decrease in harvest from last season (3900) and 9% below the average of the previous 5 years. The number of bobcats pelt tagged annually since 1978 can be found in **Figure 1**.

Bobcats were taken in 98 of 105 counties. The number of bobcats taken in each county is presented in **Figure 2**. The estimated number of bobcats taken each day of the season is presented in **Figure 3**.

Bobcats may be taken using equipment authorized in K.A.R. 115-5-1 or salvaged during the harvest season. A total of 1106 furharvesters took bobcats during the season. **Table 1** provides a break down of the methods furharvesters used to take bobcats. **Table 2** indicates the primary species being pursued at the time the bobcat was taken. The total season bag of each furharvester is given in **Table 3**.

After the initial tag allocation, tag accountability was maintained via reports from KDWPT employees or offices issued tags. After the season, each was responsible for inventorying unused tags and accounting for all tags they were issued. Unused tags were then destroyed or retained by each tagger, or returned to the Emporia office. Bobcats taken outside this furharvesting season were not included in this analysis.

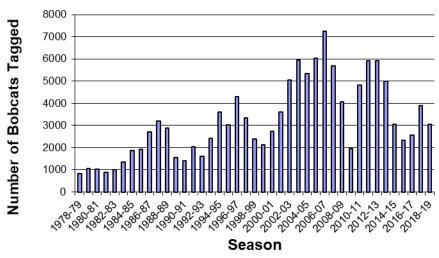


Figure 1. Number of bobcats pelt tagged annually since tagging began in 1978.

Figure 2. Number of bobcats taken per county during the 2018-19 furharvesting season in Kansas (n = 3064).

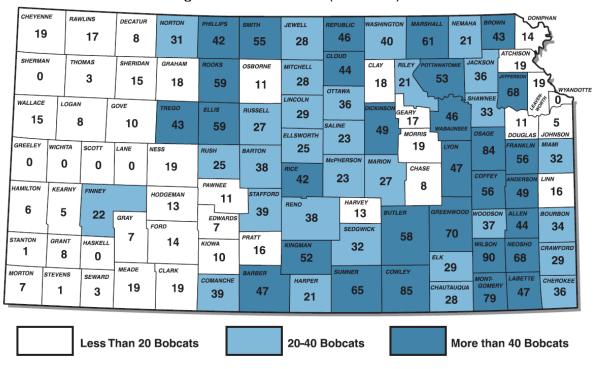


Figure 3. Estimated number of bobcats taken per day during the 2018-19 furharvesting season. (Data smoothed: $y_{(i)}$ =.5 $y_{(i)}$ +.25 $y_{(i+1)}$ +.25 $y_{(i-1)}$.)

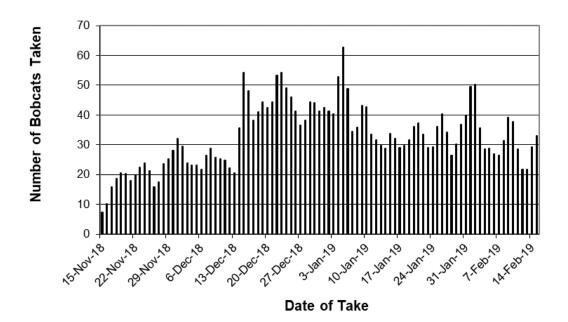


Table 1. Methods used to take bobcats during the 2018-19 furharvesting season in Kansas.

METHOD		Number of	Number of	Percent of
		Furharvesters*	Bobcats taken	Bobcats taken
TRAPPING				
	(1) Foothold Trap	373	1182	38.6%
	(2) Body Gripping Trap	51	125	4.1%
	(3) Cage Trap	137	367	12.0%
	(4) Snare	114	291	9.5%
	SUB-TOTAL	675	1965	64.1%
HUNTING				
	(5) Rifle	472	775	25.3%
	(6) Shotgun	83	110	3.6%
	(7) Archery	48	53	1.7%
	(8) Hounds	11	22	0.7%
	SUB-TOTAL	614	960	31.3%
OTHER				
	(9) Salvage	110	122	4.0%
	(10) Unspecified or other	11	18	0.6%
	SUB-TOTAL	121	140	4.6%
TOTAL		1410	3065	100.0%

^{*} Furharvesters who took bobcats by more than one method are represented multiple times.

Table 2. Primary species being pursued when bobcats were taken during the 2018-19 furharvesting season in Kansas.

SPECIES		FREQUENCY	PERCENT
FURBEARERS	Bobcat	1933	63.1%
	Coyote	845	27.6%
	Raccoon	29	0.9%
	Fox	4	0.1%
	Beaver	1	
	Muskrat	1	
	Skunk	1	0.0%
	Unspecified "furbearer"	8	0.3%
	Unspecified "predator"	6	0.2%
	SUB-TOTAL	2828	92.3%
BIG GAME	Deer	83	2.7%
SMALL GAME	Upland birds	20	0.7%
	Small game	3	0.1%
	Waterfowl	3	0.1%
	SUB-TOTAL	26	0.8%
OTHER	Unspecified	6	0.2%
	Salvage	122	4.0%
	SUB-TOTAL	128	4.2%
TOTAL		3065	100.0%

Table 3. Total season bag of bobcats per furharvester during the 2018-19 season.

Total Season	Number of	Percent of	Cumulative Percent of	Total number of Bobcats	Percent of Bobcats	Cumulative Percent of
Bag	Furharvesters	Furharvesters	Furharvesters	Taken	Taken	Bobcats Taken
1	520	47.0%	47.0%	520	17.0%	17.0%
2	219	19.8%	66.8%	438	14.3%	31.3%
3	123	11.1%	77.9%	369	12.0%	43.3%
4	69	6.2%	84.2%	276	9.0%	52.3%
5	56	5.1%	89.2%	280	9.1%	61.4%
6	27	2.4%	91.7%	162	5.3%	66.7%
7	24	2.2%	93.9%	168	5.5%	72.2%
8	15	1.4%	95.2%	120	3.9%	76.1%
9	13	1.2%	96.4%	117	3.8%	79.9%
10	3	0.3%	96.7%	30	1.0%	80.9%
11	7	0.6%	97.3%	77	2.5%	83.4%
12	7	0.6%	97.9%	84	2.7%	86.2%
13	5	0.5%	98.4%	65	2.1%	88.3%
14	1	0.1%	98.5%	14	0.5%	88.7%
15	4	0.4%	98.8%	60	2.0%	90.7%
16	1	0.1%	98.9%	16	0.5%	91.2%
17	1	0.1%	99.0%	17	0.6%	91.8%
18	3	0.3%	99.3%	54	1.8%	93.5%
20	3	0.3%	99.5%	60	2.0%	95.5%
23	2	0.2%	99.7%	46	1.5%	97.0%
26	1	0.1%	99.8%	26	0.8%	97.8%
31	1	0.1%	99.9%	31	1.0%	98.9%
35	1	0.1%	100.0%	35	1.1%	100.0%
Total	1106			2065		

Total 1106 3065

PERMISSION TO QUOTE

This is an annual progress report that may contain information that is subject to future modification or revision. Persons wishing to quote from this report, for reproduction or reference, should first obtain permission from the Chief of the Wildlife Section, Kansas Department of Wildlife, Parks and Tourism, 512 SE 25th Avenue, Pratt, KS 67124.

EQUAL OPPORTUNITY STATEMENT

This program receives Federal financial assistance from the U.S. Fish and Wildlife Service. Under Title VI of the Civil Rights Act of 1964, Section 504 of the Rehabilitation Act of 1973, Title II of the Americans with Disabilities Act of 1990, the Age Discrimination Act of 1975, and Title IX of the Education Amendments of 1972, the U.S. Department of the Interior and its bureaus prohibit discrimination on the basis of race, color, national origin, age, disability or sex (in educational programs). If you believe that you have been discriminated against in any program, activity or facility, or if you desire further information, please write to:

The U.S. Fish and Wildlife Service Office of Diversity and Civil Rights Programs- External Programs 4040 North Fairfax Drive, Suite 130 Arlington, VA 22203