# **PERRY**

Perry State Park is located 18 miles northeast of Topeka on Highway 237. The state park has two areas totaling 1,597 acres located on the southwestern shores of Perry Reservoir. Combined with the 12,500-acre reservoir and nearby 11,000-acre wildlife area, this state park is well situated to accommodate any outdoor preference.

# Campgrounds

Park facilities include more than 200 campsites, two boat ramps with courtesy docks, six shower houses, many restroom facilities, two dump stations, 10 group shelter houses available for reservation, eight rental cabins, and a fish grinder/cleaning station. Eighty-five percent of park roads are paved. The park trail system includes more than 40 miles of trails. Perry also offers a swimming beach with a beach house. Open beach hours are 6 a.m. to 9 p.m.


The park has 11 campgrounds. Four campgrounds offer campsites with electric and water hook-ups. In all, there are 118 electric/water campsites and 100 primitive campsites. Several prime sites are available in the Cougar Pass Campground. Eagle Landing Campground has specific sites available for long-term camping. Equestrian camping is available in Wild Horse Campground. Reservable campsites in equestrian campground are by phone only, primitive are all first-come, first-served.

#### **Trails**

Perry State Park offers many facilities for the enjoyment of visitors. One of the parks' most attractive features is the extensive trail system in place for hiking, biking, and horseback riding. The park trail system has more than 40 miles of trails available for use. Trails include 15 miles of bike trails, 25 miles of horse trails, and a 1.5-mile nature trail. A more detailed brochure highlighting these trails is available by contacting the park office.

#### **Cabins**

Perry State Park offers eight cabins available for reservation. These have many of the conveniences of home. Five cabins are ADA Compiant. All cabins are fully furnished. Renters must supply food, bedding, and toiletries. Reservations and additional information can be obtained by calling the park office.



## Wildlife Area

Perry Wildlife Area provides abundant wildlife watching opportunities due to its diversity of habitats. Non-game species are plentiful and include numerous species of mammals, birds, reptiles, amphibians, and insects. Large numbers of migratory waterfowl and shorebirds may be observed on area marshes during migration periods. Many birders make the area a routine stop.

#### Fees

Fees required for Perry State Park include vehicle permits, camping and utility permits, special event permits, and reservations. All permits must be purchased from the state park office before facilities can be used. If the park office is closed, permits can be purchased from one of four self-pay stations located throughout the park.

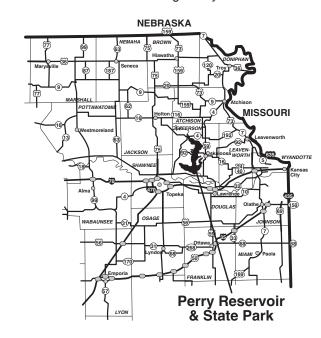
## Things to Remember

Vehicles are permitted on maintained roads only. Primitive camping is permitted, but please take your trash with you.

Consult area information signs for additional rules and regulations on the area. Special regulations may be in effect.




Download the **Camplt KS** mobile app today and reserve your Kansas State Park campsite from anywhere, on any mobile device! Available now in the Apple App and Google Play stores.



# General Area Map

Equal opportunity to benefit from programs described herein is available to all persons without regard to race, color, gender, sexual orientation, gender identity or expression, religion, national origin, ancestry, age, military or veteran status, disability status, marital or family status, genetic information or political affiliation. Concerns of discrimination should be sent to KDWP, 1020 S Kansas Ave., Topeka, KS 66612.





Perry State Park 5441 West Lake Rd. Ozawkie, KS 66070

Park Office (785) 246-3449

Regional Office (785) 273-6740

KDWPT.PerrySP@ks.gov www.ksoutdoors.com

